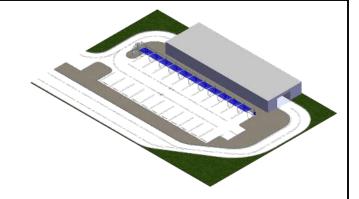


TAKE 5 - 065 240344

3017 MARKETPLACE AVENUE BRYANT, AR 72022

ELEVATION: 380 FT M.S.L.



THIS DRAWING IS THE PROPERTY OF AUTOVAC. THIS PRELIMINARY DRAWING IS NOT TO BE USED FOR CONSTRUCTION OR INSTALLATION WITHOUT THE WRITTEN CONSENT OF AUTOVAC.

VACUUM SYSTEM PIPING DESIGN NOTES:

INDOOR/OUTDOOR ABOVE GROUND PIPING:

PIPING SYSTEM SHALL BE EITHER (1) SCHEDULE 40 SOLID CORE PVC OR ABS PLASTIC PIPE D.W.V. (DRAIN, WASTE, AND VENT) FITTINGS. (2) ZINC GALVANIZED OR ALUMINUM TUBING\PIPING AND SHALL HAVE DIRECTIONAL FLOW FITTINGS OF NO LESS THAN 16 GAUGE. NON PLASTIC PIPE\TUBE AND FITTINGS SHALL BE DESIGNED SPECIFICALLY FOR CENTRAL VACUUM SYSTEMS. NON PLASTIC PIPE\TUBE AND FITTING CONNECTIONS SHALL BE SHRINK SLEEVE OR COMPRESSION COUPLINGS. (3) ALUMINUM PIPE\TUBING USED WITH PLASTIC FITTINGS SHALL BE PROPERLY SEALED.

IN-GROUND PIPING

IN-GROUND PIPING SYSTEM SHALL BE EITHER (1) SCHEDULE 40 SOLID CORE PVC OR ABS PLASTIC PIPE, WITH PLASTIC D.W.V. (DRAIN, WASTE, AND VENT) FITTINGS. (2) ZINC GALVANIZED TUBING/PIPING AND SHALL HAVE DIRECTIONAL FLOW FITTINGS OF NO LESS THAN 16 GAUGE. NON PLASTIC PIPE/TUBE AND FITTINGS SHALL BE DESIGNED SPECIFICALLY FOR CENTRAL VACUUM SYSTEMS. NON PLASTIC PIPE/TUBE AND FITTING CONNECTIONS SHALL BE SHRINK SLEEVE OR COMPRESSION COUPLINGS. PLASTIC PIPE INSTALLED IN-GROUND HAVE A POTENTIAL POSSIBILITY OF CRACKING AND WEAR. AUTOVAC DOES NOT RECOMMEND PLASTIC PIPE FOR IN-GROUND APPLICATIONS. ALL PIPE SYSTEMS IN-GROUND MUST BE BELOW FREEZE LINE.

PIPING PREPARATION

ALL INTERIOR SURFACES OF PIPE AND FITTINGS SHALL BE FREE OF BURRS AND OBSTRUCTIONS FOR NON-RESTRICTIVE AIR FLOW. ABS AND PVC PIPING SHALL BE CUT STRAIGHT AND BURRS REMOVED. PIPING SHALL BE ATTACHED TOGETHER USING A PRIMER AND CEMENT (CLEAR PVC CEMENT FOR PVC AND BLACK ABS CEMENT FOR ABS) FOR 100% SEAL.

PTPTNG SUPPOR

OVERHEAD PIPING SYSTEMS SHALL BE SUPPORTED WITH APPROVED PIPE HANGERS AND SHALL BE INSTALLED AT A MAXIMUM OF SIX FEET O.C. WHEN USING ABS OR PVC PIPE AND TEN FEET WHEN USING ZINC OR ALLWINUM TUBING. ALL FITTINGS SUPPORTING VACUUM DROPS/HOSE ASSEMBLIES SHALL BE SUPPORTED WITHIN ONE FOOT ON EACH SIDE OF THE FITTING CONNECTION. WHEN UTILIZING AUTOVAC'S VACUUM STANCHIONS AND STRUCTURES ALUMINUM PIPE SHOULD BE USED TO PREVENT PIPE SAG BETWEEN STRUCTURES.

PLASTIC PIPE WARNINGS:

PVC PIPE WILL BECOME BRITTLE AT 40° F AND CAN CRACK/SPLIT WHEN MOVING DEBRIS COLLIDES WITH IT. IT IS RECOMMENDED TO USE ZINC OR ALUMINUM TUBING FOR COLDER CONDITIONS.
PVC AND ABS PLASTIC PIPE ARE NOT U.V. RATED AND WILL DISCOLOR AND SOFTEN CAUSING PIPE SAG WHEN EXPOSED TO DIRECT SUNLIGHT. IT IS RECOMMENDED THAT ALL EXPOSED PLASTIC PIPE
AND FITTINGS TO BE PRIMED AND PAINTED TO HELP PREVENT THIS. IT IS RECOMMENDED TO USE ZINC OR ALUMINUM TUBING WITH ZINC FITTINGS WHEN EXPOSED TO DIRECT SUNLIGHT.

PIPING FOR COMBUSTIBLE DUST CONVEYING SYSTEMS:

WHEN CONVEYING COMBUSTIBLE DUST MATERIAL, THE FOLLOWING STANDARDS MY BE REQUIRED. NFPA 654 - PROCESSING AND HANDLING OF COMBUSTIBLE PARTICULATE. NFPA 68 STANDARD ON EXPLOSION PREVENTION THROUGH DEFLAGRATION. NFPA 69 - STANDARD ON EXPLOSION PREVENTION SYSTEMS. NFPA 77 - RECOMMENDED PRACTICE ON STATIC ELECTRICITY. NFPA 70 - NATIONAL ELECTRIC CODE. PLEASE CONSULT WITH AUTOVAC'S ENGINEERING DEPARTMENT IF REQUIREMENTS ARE APPLICABLE. ADDITIONAL FEES APPLY FOR EACH COMPLIANCE REQUEST.

VACUUM SYSTEM EQUIPMENT DESIGN NOTES: (IF APPLICABLE)

VACUUM PRODUCER:

VACUUM PRODUCER EQUIPMENT PAD MUST BE FLAT AND LEVEL. VACUUM PRODUCER SHALL NOT BE "HARD" MOUNTED TO THE FLOOR. ISOLATOR PADS ARE TO BE USED UNDER FRAME FEET.
VACUUM PRODUCER SHALL BE PROPERLY VENTILATED. IF LOCATED IN ANY EQUIPMENT ROOM THAT IS ENCLOSED, PROPER FRESH AIR VENTS SHALL BE INSTALLED. ENCLOSURE DOOR MUST BE
LOUVERED AND A PROPERLY SIZED EXHAUST FAN MUST BE INSTALLED TO TURN OVER AIR EVERY 3 MINUTES. AMBIENT ROOM TEMPERATURE CANNOT EXCEED 105° F. VACUUM PRODUCER EXHAUST
MUST BE EXHAUSTED OUTSIDE WITH A METALLIC PIPE NO SMALLER THAN 6°. EXHAUST PIPING SHALL NOT EXCEED 25 FEET. EXHAUST PIPE OPENING SHALL BE PROME ELEMENTS.

ELECTRICAL REQUIREMENTS:

ELECTRICAL COMPONENTS SHALL MEET NEC CODE REQUIREMENTS. IF UL OR NFPA REQUIREMENTS ARE TO BE MET THEN IT SHOULD BE REQUESTED IN ADVANCE. ALL CODE VERIFICATION AND CONFORMATION ARE RESPONSIBILITY OF OWNER. AUTOVAC CAN SUPPLY NEEDED ITEMS TO MEET CODE REQUIREMENTS FOR A FEE. IF CODE REQUIREMENTS ARE NOT LISTED IN THIS DRAWING THEY ARE NOT A PART OF THE SCOPE.

VACUUM IQ MOTOR CONTROL CENTER (VARIABLE FREQUENCY DRIVE (VFD):

EACH VFD MUST BE WIRED FROM MAIN DISTRIBUTION PANEL WITH APPROPRIATE SIZED WIRE AND CONDUIT (SIZED PER CODE: BASED ON TURBINE H.P. AND VOLTAGE) TO EACH VFD AND FROM EACH VFD TO MOTOR. A SEPARATE CONDUIT (SIZED PER CODE) MUST ALSO BE INSTALLED FROM MOTOR CONTROL PANEL TO VACUUM PRESSURE TRANSDUCER INSTALLED ON FILTER SEPARATOR. VFD MUST BE INSTALLED IN A DRY AND CLEAN, CLIMATE CONTROLLED ENVIRONMENT.

VACUUM SYSTEM INSTALLATION NOTES

INSTALLATION BY OTHERS:

AUTOVAC PROVIDES INSTALLATION AND REFERENCE DRAWINGS FOR ALL PROJECTS IN WHICH AUTOVAC SUPPLIES THE VACUUM AND PIPING SYSTEM. ALL REFERENCE TO INFORMATION CONTAINED HEREIN IS FOR REFERENCE ONLY AND SHOULD BE VERIFIED TO MEET LOCAL AND APPLICABLE CODES AND RULES. WHEN REQUESTED, AUTOVAC CAN ESTIMATE THE NUMBER OF DAYS REQUIRES FOR INSTALLATION. PIPING SIZES, LENGTHS AND ROUTING CONTAINED HEREIN ARE ENGINEERED FOR THE SPECIFIC SITE AND USER REQUIREMENTS DESIGNATED BY THE PURCHASER. ANY CHANGE TO PIPE SIZING, LENGTH OR ROUTING WILL VOID ALL WARRANTIES EXPRESSED BY AUTOVAC EITHER WRITTEN IN THIS DOCUMENT OR IN ANY OTHER DOCUMENT OR CONTRACT.

INSTALLATION BY AUTOVAC:

AUTOVAC OFFERS INSTALLATION OF ITS EQUIPMENT AS A SEPARATE CHARGE PER CONTRACT. AUTOVAC OFFERS ITS INSTALLATION AND IS LIMITED TO LISTED ITEMS NOTED IN THE INSTALLATION DOCUMENTS. ALL COMPONENTS REQUIRING A LICENSED INDIVIDUAL TO INSTALL WILL BE INSTALLED BY OTHER ENTITIES.

VACUUM SYSTEM START UP AND COMMISSIONING:

AUTOVAC OFFERS VACUUM COMMISSIONING AS AN OPTION FOR ITS CLIENTS. AUTOVAC CAN EITHER BE PRESENT ONSITE OR COMPLETE THE STARTUP PROCEDURES REMOTELY VIA VIDEO CONFERENCE. CERTAIN REQUIREMENTS APPLY SO PLEASE CONTACT YOUR AUTOVAC REPRESENTATIVE FOR INFORMATION

VACUUM SYSTEM ENGINEERING, LICENSING, PERMITS AND FEES

VACUUM SYSTEM \ STRUCTURAL ENGINEERING:

AUTOVAC ENGINEERS ALL OF ITS VACUUM SYSTEMS IN HOUSE. THIS CONSISTS OF VACUUM USAGE ANALYSIS, PIPE SIZING AND PIPE ROUTING. STRUCTURAL ENGINEERING ON ANY OF AUTOVAC PRODUCTS IS AVAILABLE AT AN ADDITIONAL FEE AND IS NOT INCLUDED IN THE QUOTED PRICE OR DOCUMENT SET UNLESS SPECIFICALLY NOTED AS "STRUCTURAL ENGINEERING INCLUDED". STRUCTURAL ENGINEERING IS COMPLETED BY A LICENSED STRUCTURAL ENGINEER IN THE MUNICIPALITY OF THE JOB SITE.

VACUUM SYSTEM INSTALLATION BY LICENSEE:

AUTOVAC HOLDS A CLASS B GENERAL CONTRACTING LICENSE AND CAN INSTALL ON A CONTRACT BASIS IN 50 STATES EITHER DIRECTLY OR THROUGH AFFILIATE LICENSEE SUBCONTRACTORS. LICENSED INSTALLATION IS AN OPTION THROUGH THE INSTALLATION PROCESS. UNLESS OTHERWISE NOTED, ALL INSTALLATION IS CONSIDERED THROUGH THE MANUFACTURER WHEN A LICENSEE IS NOT REQUIRED. IT IS THE RESPONSIBILITY OF THE PURCHASER TO DETERMINE THE CORRECT REQUIREMENTS FOR THE INSTALLATION.

VACUUM SYSTEM INSTALLATION PERMITS AND FEES:

AUTOVAC DOES NOT INCLUDE ANY PERMITS, TAXES OR FEES IN ANY OF ITS INVOICING OR DRAWINGS. ALL SUCH ITEMS WILL BE AN ADDITIONAL CHARGE IF REQUIRED.

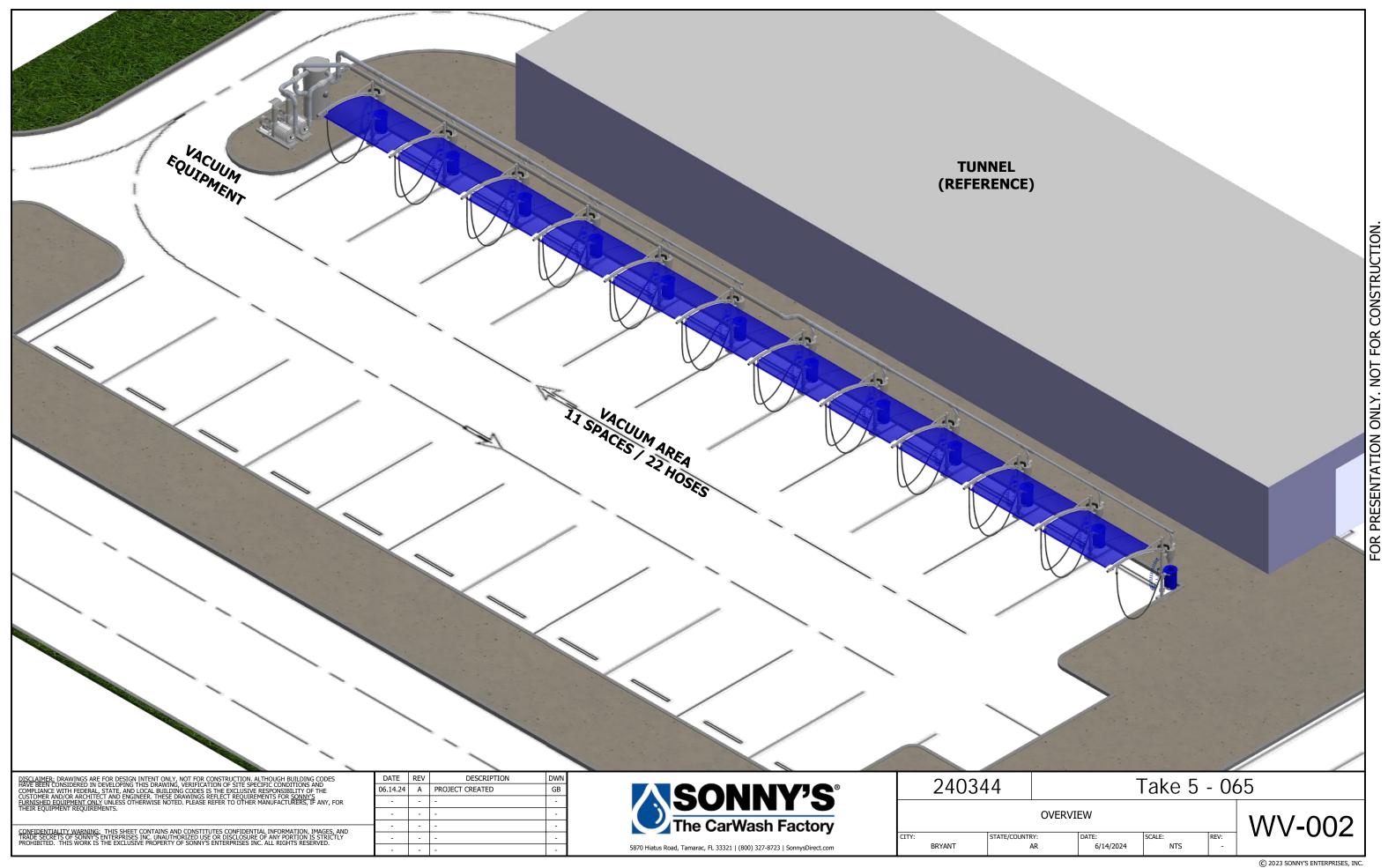
DISCLAIMER: DRAWINGS ARE FOR DESIGN INTENT ONLY, NOT FOR CONSTRUCTION. ALTHOUGH BUILDING CODES	DATE	REV	
HAVE BEEN CONSIDERED IN DEVELOPING THIS DRAWING, VERIFICATION OF SITE SPECIFIC CONDITIONS AND COMPLIANCE WITH FEDERAL, STATE, AND LOCAL BUILDING CODES IS THE EXCLUSIVE RESPONSIBILITY OF THE	06.14.24	Α	PRC
CUSTOMER AND/OR ARCHITECT AND ENGINEER. THESE DRAWINGS REFLECT REQUIREMENTS FOR SONN'S FURNISHED EQUIPMENT ONLY UNLESS OTHERWISE NOTED. PLEASE REFER TO OTHER MANUFACTURERS, IF ANY, FOR	-	-	-
THEIR EQUIPMENT REQUIREMENTS.	-	-	-
			$\overline{}$

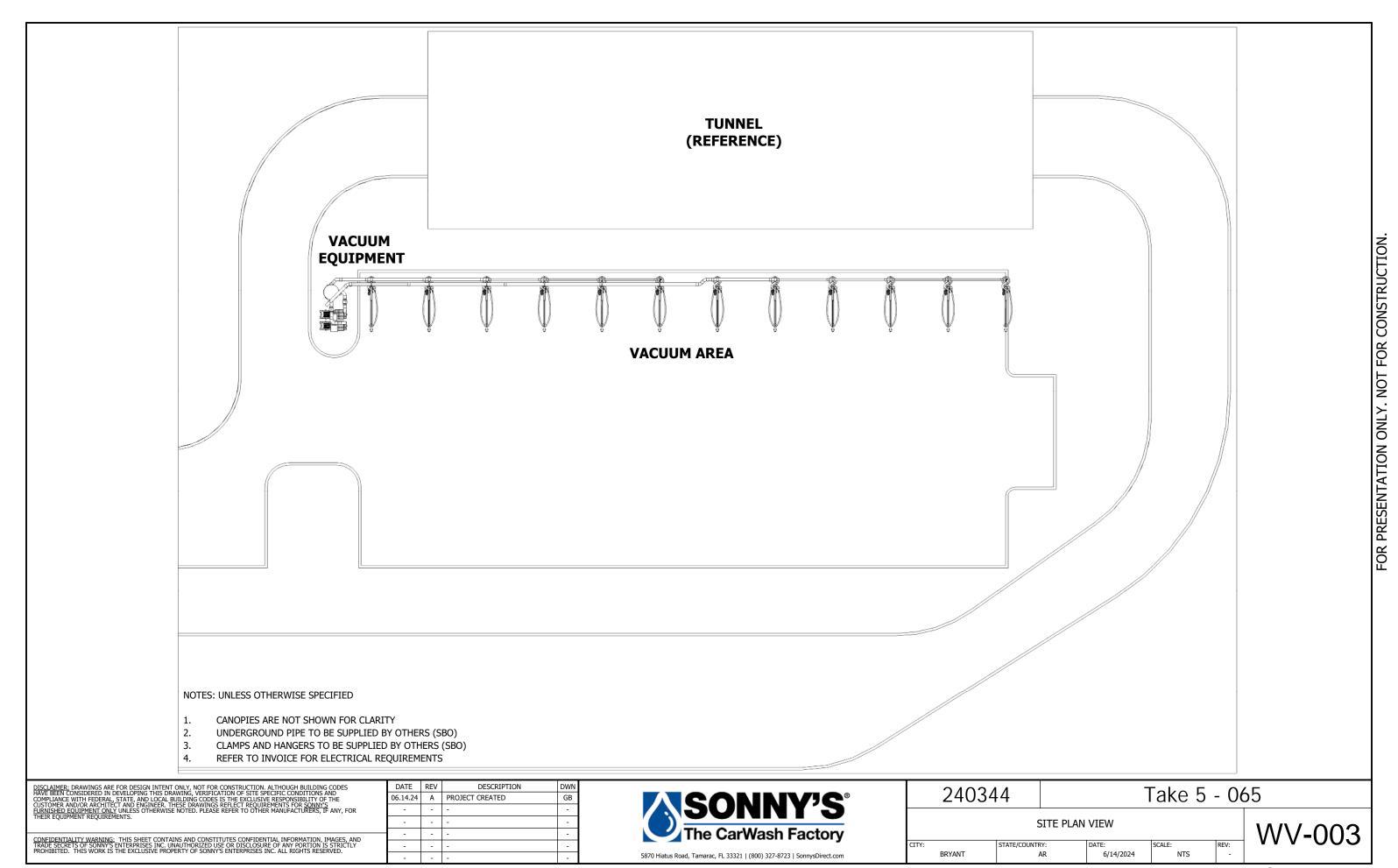
CONFIDENTIALITY WARNING: THIS SHEET CONTAINS AND CONSTITUTES CONFIDENTIAL INFORMATION, IMAGES, AND TRADE SECRETS OF SONNY'S ENTERPRISES INC. UNAUTHORIZED USE OF DISCLOSURE OF ANY PORTION IS STRICTLY PROHIBITED. THIS WORK IS THE EXCLUSIVE PROPERTY OF SONNY'S ENTERPRISES INC. ALL RIGHTS RESERVED.

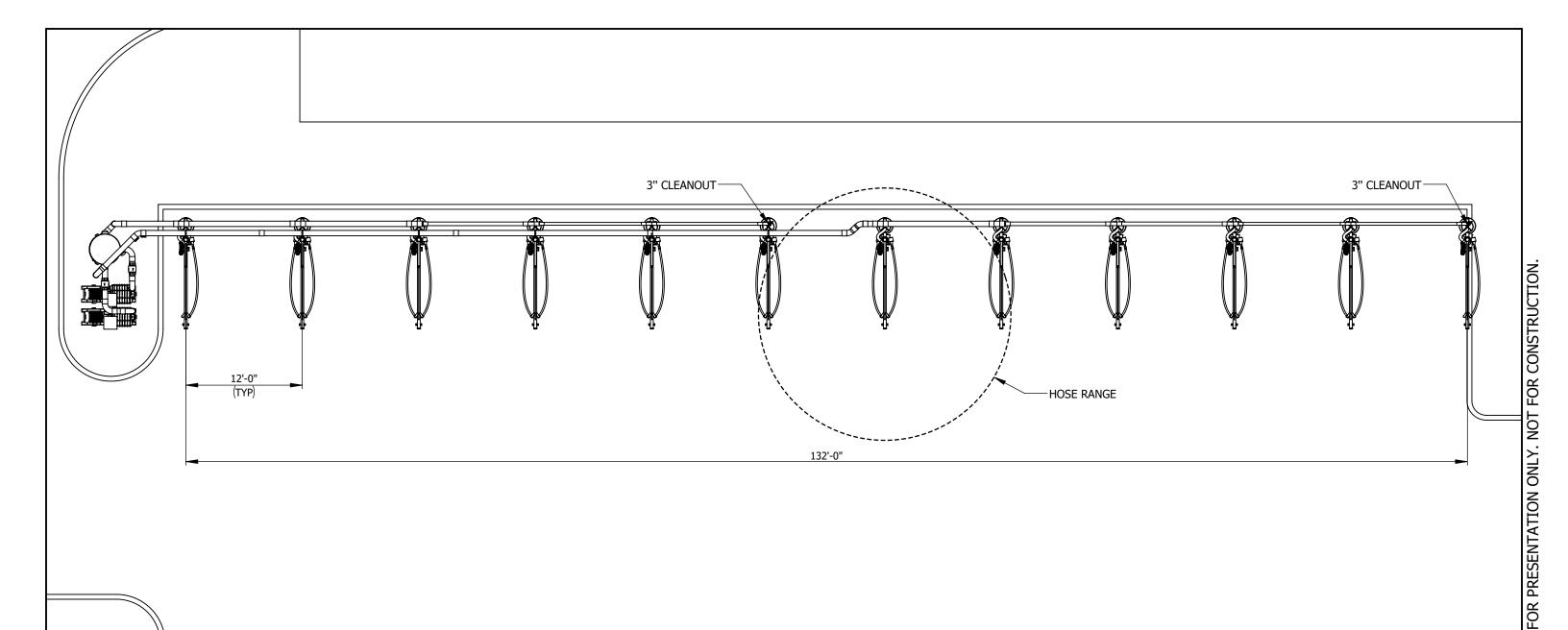
	DATE	REV	DESCRIPTION	DWN
	06.14.24	Α	PROJECT CREATED	GB
	-	-	-	-
	-	-	-	-
-	-	-	-	-
	-	-	-	-
	-	-	-	-



24034	6 5						
		DISCLAII	MER				\//\/_001
CITY: BRYANT	STATE/COUNTR	RY: AR	DATE: 6/14/2024	SCALE:	NTS	REV:	







NOTES: UNLESS OTHERWISE SPECIFIED

- . ALL DIMENSIONS TO BE FIELD VERIFIED
- CANOPIES ARE NOT SHOWN FOR CLARITY
- 3. UNDERGROUND PIPE TO BE SUPPLIED BY OTHERS (SBO)
- 4. CLAMPS AND HANGERS TO BE SUPPLIED BY OTHERS (SBO)
- 5. REFER TO INVOICE FOR ELECTRICAL REQUIREMENTS
- 6. IF THE EQUIPMENT IS IN AN ENCLOSED ROOM, REFER TO VACUUM

SYSTEM EQUIPMENT DESIGN NOTES UNDER DISCLAIMER INFORMATION

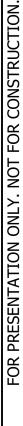
DISCLAIMER; DRAWINGS ARE FOR DESIGN INTENT ONLY, NOT FOR CONSTRUCTION. ALTHOUGH BUILDING CODES HAVE BEEN CONSIDERED IN DEVELOPING THIS DRAWING, VERIFICATION OF SITE SPECIFIC CONDITIONS AND COMPLIANCE WITH FEDERAL, STATE, AND LOCAL BUILDING CODES IS THE EXCLUSIVE RESPONSIBILITY OF THE CUSTOMER AND/OR ARCHITECT AND ENGINEER. THESE DRAWINGS REFLECT REQUIREMENTS FOR SONNY'S FURNISHED EQUIPMENT ONLY UNLESS OTHERWISE NOTED. PLEASE REFER TO OTHER MANUFACTURERS, IF ANY, FOR THEIR EQUIPMENT REQUIREMENTS.

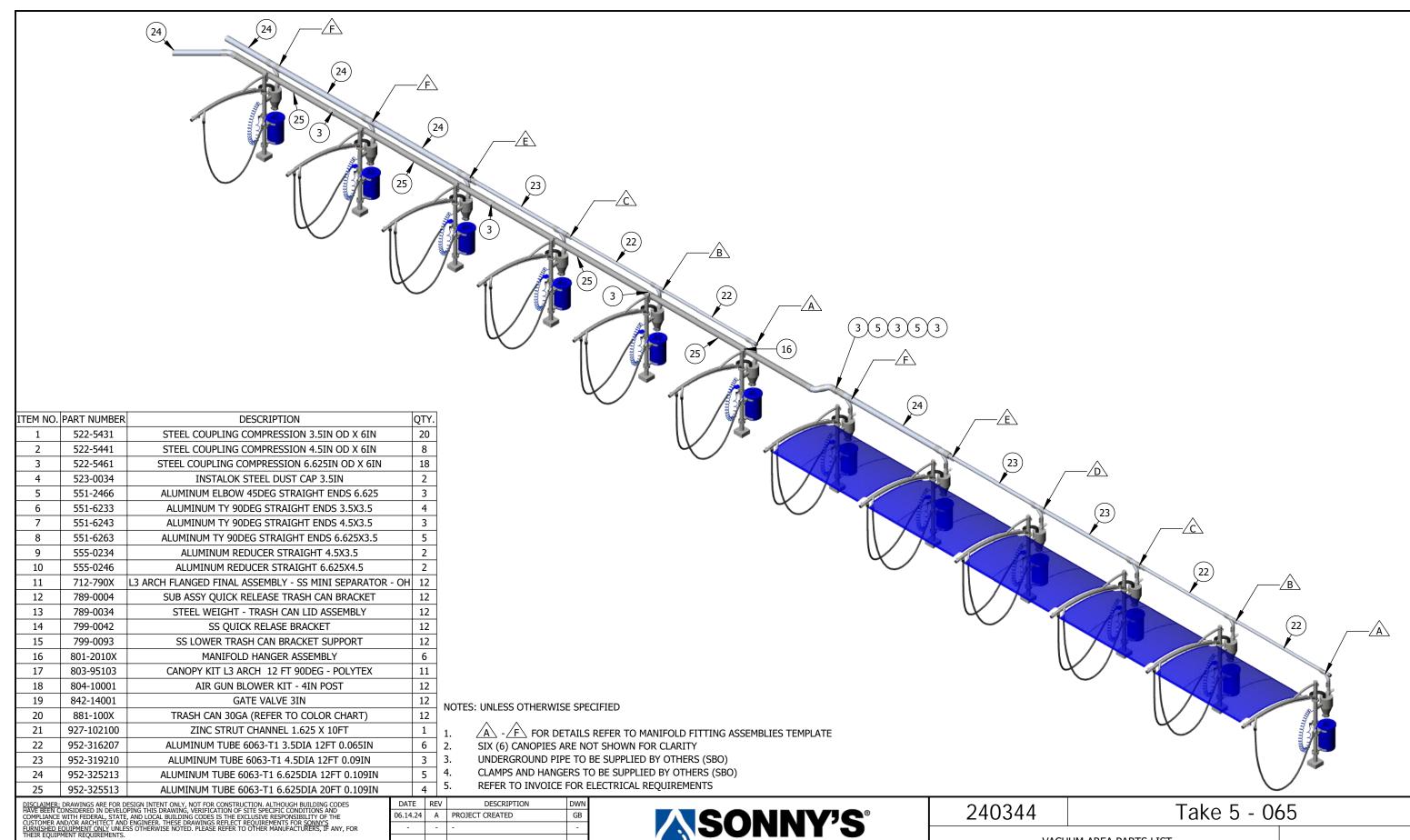
CONFIDENTIALITY WARNING: THIS SHEET CONTAINS AND CONSTITUTES CONFIDENTIAL INFORMATION, IMAGES, AND TRADE SECRETS OF SONNY'S ENTERPRISES INC. UNAUTHORIZED USE OR DISCLOSURE OF ANY PORTION IS STRICTLY PROHIBITED. THIS WORK IS THE EXCLUSIVE PROPERTY OF SONNY'S ENTERPRISES INC. ALL RIGHTS RESERVED.

	DATE	REV	DESCRIPTION	DWN
	06.14.24	Α	PROJECT CREATED	GB
	-	-	-	-
	-	-	-	-
+	-	-	-	-
	-	-	-	-
	-	-	-	-



24034	4	_	65		
	VACUUM SYST	EM PLAN VIEW			WV-004
CITY: BRYANT	STATE/COUNTRY: AR	DATE: 6/14/2024	SCALE: NTS	REV:	V V O O T





SONNY'S

The CarWash Factory

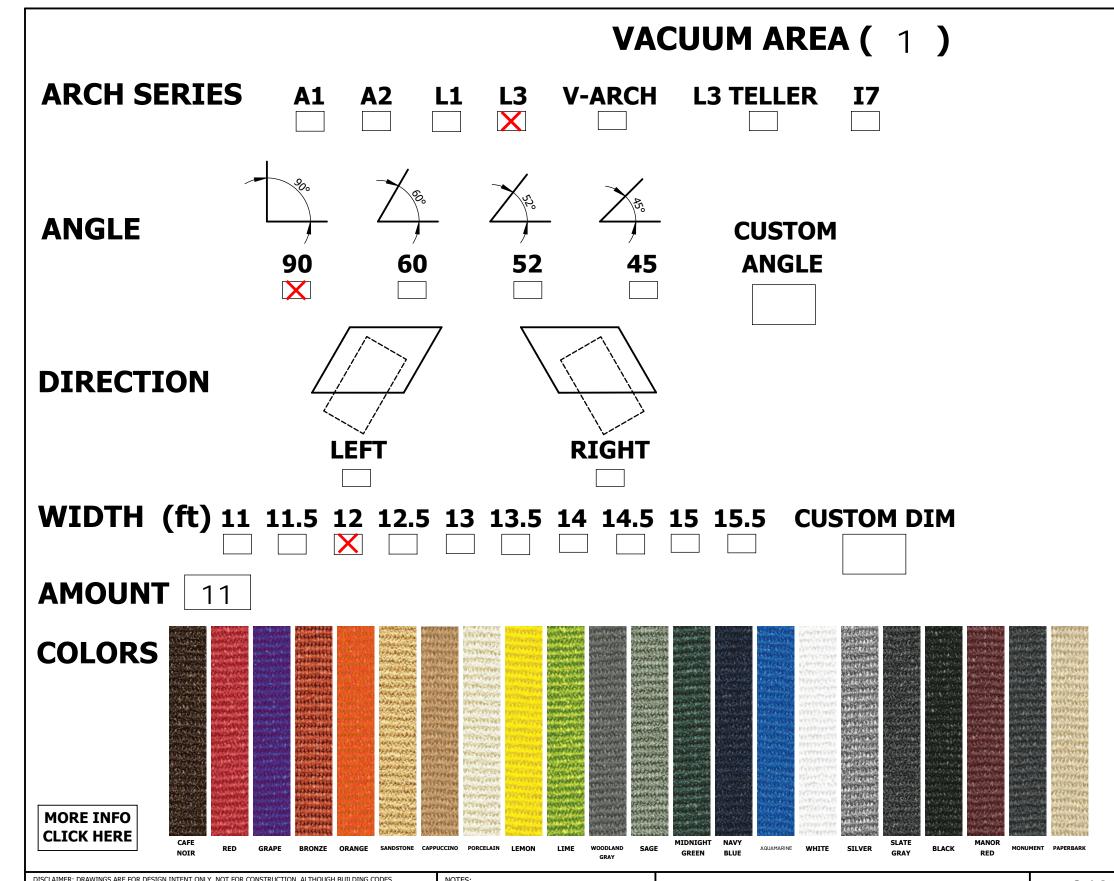
5870 Hiatus Road, Tamarac, FL 33321 | (800) 327-8723 | SonnysDirect.com

 240344
 Take 5 - 065

 VACUUM AREA PARTS LIST
 WV-005

 CITY:
 BRYANT
 STATE/COUNTRY:
AR
 DATE:
6/14/2024
 SCALE:
NTS
 REV:

NOT FOR PRESENTATION



Technical Specifications		Warp	Weft
Breaking Force (per ASTM D-5034)	lbs	120	296
Elongation at Break (per ASTM D-5034)	%	75	61
Tearing strength (per ASTM D-2261)	lbs	17	25
Mullen Burst (per ASTM D-3786)	lbs/in	Face	444
Ball Burst (per ASTM D-3787)	lbf	Face	293

Polytex®+ provides maximum people protection against the sun's heat and strong Ultra Violet (UV) rays and utilizes the best UV stabilizers from BASF. It also provides good protection against wind, rain and hail.

- The above information represents the results sourced from third party testing authorities, and tolerances may vary by as much as 10%.
- The Manufacturer reserves the right to alter or modify product specifications and colors without notice, and assumes no obligation or liability for the suitability and use of its products other than those applications intended by the manufacturer.
- Outdoor fabrics are subject to harsh conditions and degradation over time is to be expected. Polytex®+ is supported with a 12 year UV warranty. During this period

fabric will remain serviceable and fit for purpose. Color fading is normal over time. Colors containing red and yellow pigments have a tendency to fade more than

This is not a loss of strength caused by UV breakdown and is not covered by the product warranty. For more details refer to the supporting Polyfab product

- Polyfab USA assumes no liability in the event of negligent installation /fabrication or application or choice of cloth.
- During installation, Polyfab shadecloth should not be subject to "pre-stressed" loading in excess of 20%.

NOTES: UNLESS OTHERWISE SPECIFIED

- COLORS SHOWN MAY NOT BE AN EXACT REPRESENTATION OF THE ACTUAL PRODUCT.
- CANOPIES ABOVE 15.5FT LINEAR LENGTH ARE CONSIDERED OVERSIZE, AND COULD REQUIRE SPECIAL APPROVE.

INSTRUCTIONS: Please circle each option that applies to your project

CONFIDENTIALITY WARNING: THIS SHEET CONTAINS AND CONSTITUTES CONFIDENTIAL INFORMATION, IMAGES, AND TRADE SECRETS OF SONNYS ENTERPRISES INC. UNAUTHORIZED USE OR DISCLOSURE OF ANY PORTION IS STRICTLY PROHIBITED. THIS WORK IS THE EXCLUSIVE PROPERTY OF SONNY'S ENTERPRISES INC. ALL RIGHTS RESERVED.

COLORS REFLECTED ARE FOR REPRESENTATION PURPOSES ONLY. REFER TO INVOICE FOR SPECIFIC REQUIREMENTS.



240344

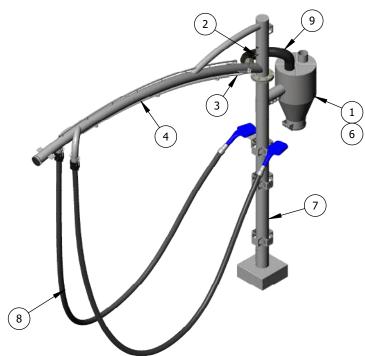
Take 5 - 065

CANOPY DETAILS CHART POLYFAB HEAVY DUTY - POLYTEX+


5870 Hiatus Road, Tamarac, FL 33321 | (800) 327-8723 | SonnysDirect.com

© 2023 SONNY'S ENTERPRISES, INC.

L3 ARCH - DOUBLE DROP ASSEMBLY - 712-7902 (10 TOTAL REQUIREMENTS)



L3 ARCH - SINGLE DROP ASSEMBLY - 712-7901 (2 TOTAL REQUIREMENTS)



DISCLAIMER: DRAWINGS ARE FOR DESIGN INTENT ONLY, NOT FOR CONSTRUCTION, ALTHOUGH BUILDING CODES IAVE BEEN CONSIDERED IN DEVELOPING THIS DRAWING, VERIFICATION OF SITE SPECIFIC CONDITIONS AND OMPLIANCE WITH FEDERAL, STATE, AND LOCAL BUILDING CODES IS THE EXCLUSIVE RESPONSIBILITY OF THE UNDER AND/OR ARCHITECT AND ENGINEER. THESE DRAWINGS REFLECT REQUIREMENTS FOR SOMY'S UNNISHED EQUIPMENT ONLY UNLESS OTHERWISE NOTED. PLEASE REFER TO OTHER MANUFACTURERS, IF ANY, FOR

CONFIDENTIALITY WARNING: THIS SHEET CONTAINS AND CONSTITUTES CONFIDENTIAL INFORMATION, IMAGES, AI TRADE SECRETS OF SONNY'S ENTERPRISES INC. UNAUTHORIZED USE OR DISCLOSURE OF ANY PORTION IS STRICT PROHIBITED. THIS WORK IS THE EXCLUSIVE PROPERTY OF SONNY'S ENTERPRISES INC. ALL RIGHT'S RESERVED.

NOTES:

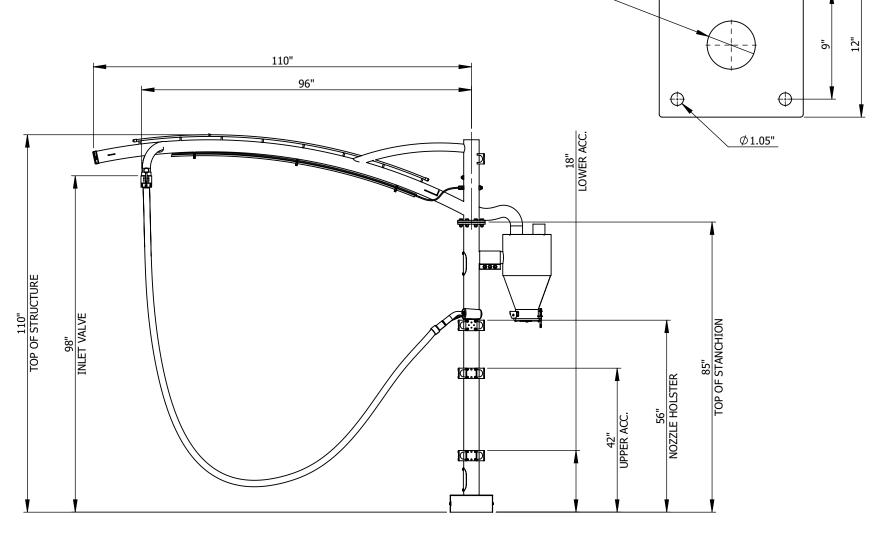
COLORS REFLECTED ARE FOR REPRESENTATION PURPOSES ONLY. REFER TO INVOICE FOR SPECIFIC REQUIREMENTS.

ITEM NO.	PART NUMBER	DESCRIPTION	712-7901/QTY.	712-7902/QTY.
1	370-39301	SS MINI SEPARATOR - 14X25 - REAR POST MOUNT - OH - ARCH	1	1
2	415-00001	STRAIN RELIEF CORD GRIP - PLASTIC - FOR 0.20 - 0.472	1	1
3	418-10001	10' LED POWER CORD FOR USE T8 LEDS W/ P/N 431-XXXXX	1	1
4	431-6000X	6' LED 2650 LUMENS T8 W/ INTEGRATED DRIVER	1	1
5	517-6822	ABS PLUG THREADED 2	1	-
6	522-5431	STEEL COUPLING COMPRESSION 3.5IN OD X 6IN	1	1
7	712-7000	L3 ARCH FLANGED FINAL ASSEMBLY - OH	1	1
8	802-110XX	VACUUM HOSE KIT 1.5IN X 15FT - FOR DETAILS REFER TO INVOICE	1	2
9	848-341XX	HOSE VACUUM 3IN - FOR DETAILS REFER TO INVOICE	1	1

NOTES: UNLESS OTHERWISE SPECIFIED

1. COLORS AND ACCESSORIES REFLECTED ARE FOR REPRESENTATION PURPOSES ONLY. REFER TO INVOICE FOR SPECIFIC REQUIREMENTS.

L3 BASE PLATE





240344	1	Take 5 - 0							
	CH FINAL ASSEMBLY 002 - SS MINI SEPARATO	OR - OH		WV-007					
WEIGHT: 289 lbs.	DATE: 1/15/2024	SCALE: NTS	REV:	V V 001					

GENERAL STRUCTURAL NOTES:

CODE

INTERNATIONAL BUILDING CODE, 2018 EDITION.

LOADS:

SEISMIC: NOT CRITICAL. WIND: 115-MPH (EXP. C) FABRIC DEAD LOAD: 1-PSF ROOF LIVE LOAD: 5-PSF

FOUNDATIONS:

SEE SOILS REPORT BY: NOVA GEOTECHNICAL, G-17-152 DESIGN SOIL BEARING PRESSURE: 2500 PSF

FOOTINGS SHALL BEAR ON FIRM, UNDISTURBED SOIL

CONCRETE:

MINIMUM 28 DAY STRENGTH TO BE 3000 PSI MAXIMUM SLUMP: 5 IN. TYPE II -V MECHANICALLY VIBRATE ALL CONCRETE WHEN PLACED

REINFORCING:

ASTM A-615 GRADE 60 (Fy = 60 KSI)
CLEAR CONCRETE COVERAGE AS FOLLOWS:
CAST AGAINST EARTH 3 IN

STRUCTURAL STEEL:

FABRICATED AND ROLLED SHAPES U.N.O. ASTM A36 (Fy = 36 KSI) ROUND HSS . . ASTM A500 (Fy = 42 KSI) PIPE: ASTM A53 GR. 'B' DETAILING, FABRICATION AND CONSTRUCTION PER LATEST AISC MANUAL FINISH PER SONNY'S ANCHOR BOLTS TO BE ASTM A36 EQUIV. OR F1554-36 PIPE FLANGE BOLTS TO BE GRADE 5 EQUAL

WELDING:

PER LATEST AWS STANDARDS BY CERTIFIED WELDERS USE E70 SERIES UNLESS NOTED OTHERWISE

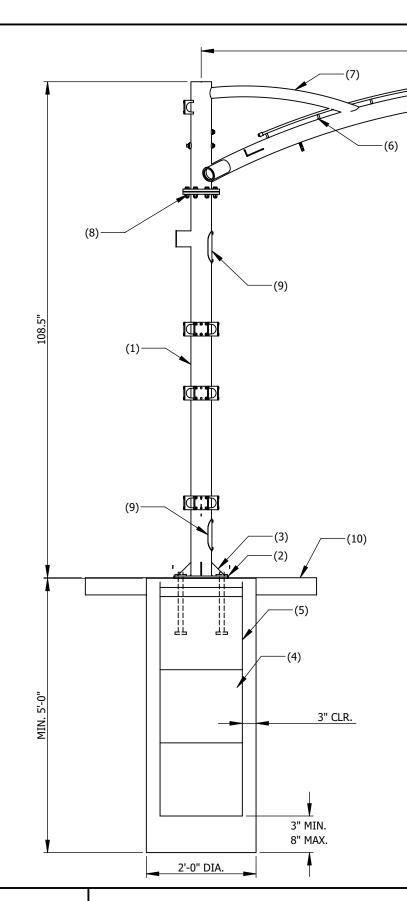
DISCLAIMER:

THE INFORMATION ON THIS PAGE HAS BEEN DESIGNED AND ANALYZED BY A STRUCTURAL ENGINEER. HOWEVER, THIS INFORMATION IS PROVIDED FOR REFERENCE ONLY. STRUCTURAL ENGINEERING SHOULD BE COMPLETED BY A LICENSED STRUCTURAL ENGINEER IN THE MUNICIPALITY OF THE JOB SITE. THIS INFORMATION IS NOT TO BE USED ON OTHER PROJECTS WITHOUT OUR CONSENT.

DISCLAIMER: DRAWINGS ARE FOR DESIGN INTENT ONLY, NOT FOR CONSTRUCTION, ALTHOUGH BUILDING CODES HAVE BEEN CONSIDERED IN DEVELOPING THIS DRAWING, VERIFICATION OF SITE SPECIFIC CONDITIONS AND COMPLIANCE WITH FEDERAL, STATE, AND LOCAL BUILDING CODES IS THE EXCLUSIVE RESPONSIBILITY OF THE CUSTOMER AND/OR ARCHITECT AND ENGINEER. THESE DRAWINGS REFLECT REQUIREMENTS FOR SONNY'S FURNISHED EQUIPMENT ONLY UNLESS OTHERWISE NOTED. PLEASE REFER TO OTHER MANUFACTURERS, IF ANY, FOR THEIR EQUIPMENT REQUIREMENTS.

601.01

COLORS REFLECTED ARE FOR REPRESENTATION PURPOSES ONLY. REFER TO INVOICE FOR SPECIFIC REQUIREMENTS.



SEE SONNY'S DRAWINGS FOR ALL SITE INFORMATION, LAYOUTS, EXACT DIMENSIONS AND ALL VACUUM DETAILS.

OPEN WEAVE FABRIC COVER IF

SONNY'S DRAWINGS.

APPLICABLE & COMPLETE ARM PER

NOTES:

110.2"

- 1. HSS 4.500" Ø x.188" COLUMN
- 2. 1/2" STEEL BASE PLATE 12"x12" WITH (4) 3/4" ϕ HEAVY HEX A36 BOLTS W/ 12" MIN. EMBED. USE 0.188" PLATE WASHERS
- 3. ¼" STEEL STIFFENER PLATES
- 4. CONCRETE FOUNDATION
- 5. (8) #5 VERTICALS W/ #3 CLOSED TIES @ 6" O.C. AND (2) TIES @ TOP
- 6. HSS 3.500" Ø x.188" ARCH ARM OR ALT. 3" Ø STD PIPE (3.5" O.D.)
 7. HSS 2.375" Ø x.188" UPPER ARM OR ALT. 2" Ø STD PIPE (2.375" O.D.)
- 8. ½" MIN. STEEL FLANGE PIPE CLAMPS W/ (8) ½" GR. 8 BOLTS
- 9. 3"x7" WIDE ACCESS HOLES PER SONNY'S DRAWINGS
- 10. GRADE OR PAVING

VEIGHT:



240344

lbs.

Take 5 - 065

SCALE:

NTS

1/15/2024

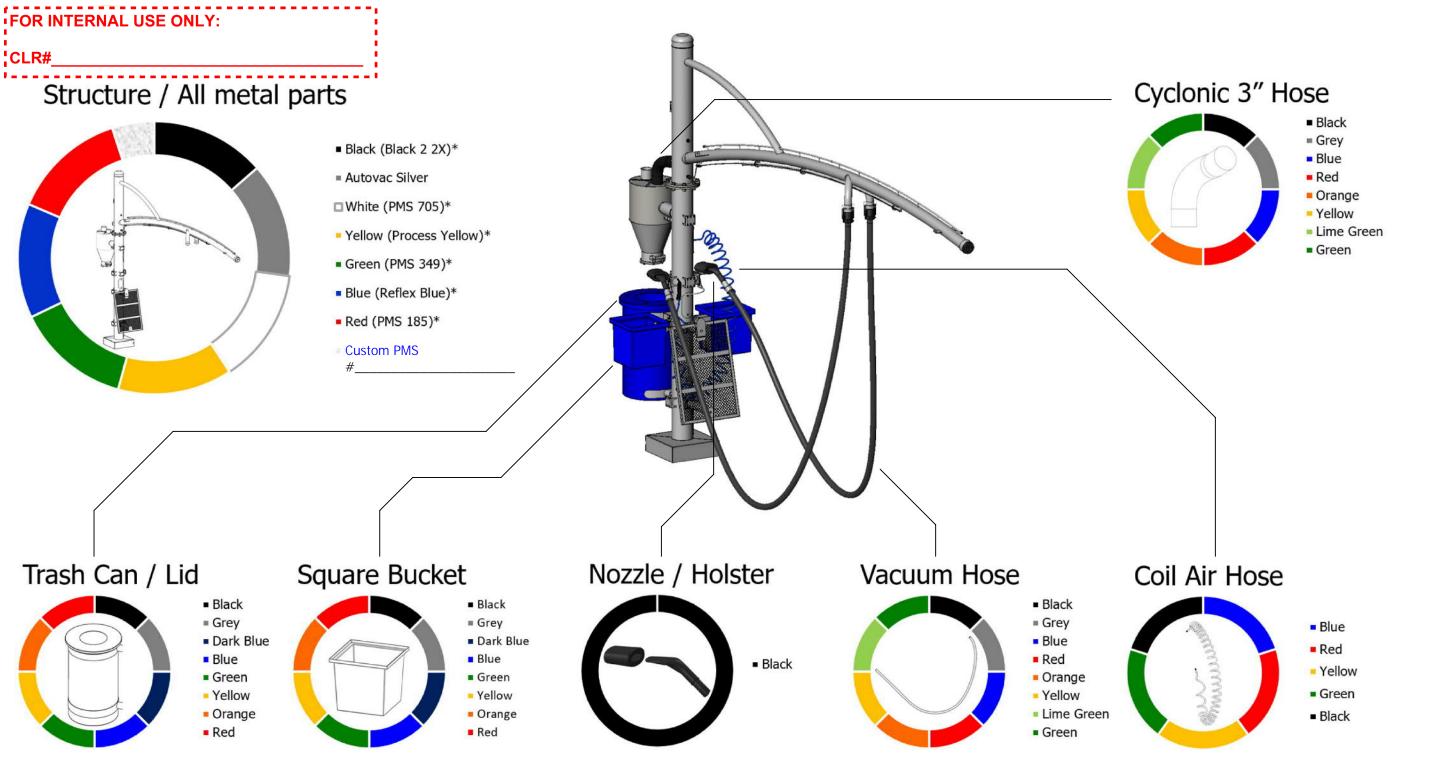
STRUCTURAL FOOTING DETAIL 712-7XXX - L3 ARCH FINAL ASSEMBLY

WV-008

5870 Hiatus Road, Tamarac, FL 33321 | (800) 327-8723 | SonnysDirect.com

© 2023 SONNY'S ENTERPRISES, INC.

CONFIDENTIALITY WARNING: THIS SHEET CONTAINS AND CONSTITUTES CONFIDENTIAL INFORMATION, IMAGES, AND TRADE SECRETS OF SONNYS ENTERPRISES INC. UNAUTHORIZED USE OR DISCLOSURE OF ANY PORTION IS STRICTLY PROHIBITED. THIS WORK IS THE EXCLUSIVE PROPERTY OF SONNYS ENTERPRISES INC. ALI RIGHTS RESERVED.



NOTES:

- 1. Colors selected above and, in links may not represent actual color due to variations in computer monitor settings.
- 2. All items shown may not be quoted. Please refer to original invoice and/or contact your Autovac sales representative.
- 3. Any changes / information noted on this form must match current invoice. If not, a change order will need to be processed, as cost vary depending on selections.
- Decal packages available featuring your logo.

DISCLAIMER: DRAWINGS ARE FOR DESIGN INTENT ONLY, NOT FOR CONSTRUCTION, ALTHOUGH BUILDING CODES HAVE BEEN CONSIDERED IN DEVELOPING THIS DRAWING, VERIFICATION OF SITE SPECIFIC CONDITIONS AND COMPLIANCE WITH FEDERAL, STATE, AND LOCAL BUILDING CODES IS THE EXCLUSIVE RESPONSIBILITY OF THE CUSTOMER AND/OR ARCHITECT AND ENGINEER. THESE DRAWINGS REFLECT REQUIREMENTS FOR SOMIN'S FURNISHED EQUIPMENT ONLY UNLESS OTHERWISE NOTED. PLEASE REFER TO OTHER MANUFACTURERS, IF ANY, FOR

CONFIDENTIALITY WARNING: THIS SHEET CONTAINS AND CONSTITUTES CONFIDENTIAL INFORMATION, IMAGES, AN TRADE SECRETS OF SONNY'S ENTERPRISES INC. UNAUTHORIZED USE OF DISCLOSURE OF ANY PORTION IS STRICTURED. THIS WORK IS THE EXCLUSIVE PROPERTY OF SONNY'S ENTERPISES INC. ALL RIGHTS RESERVED.

NOTES

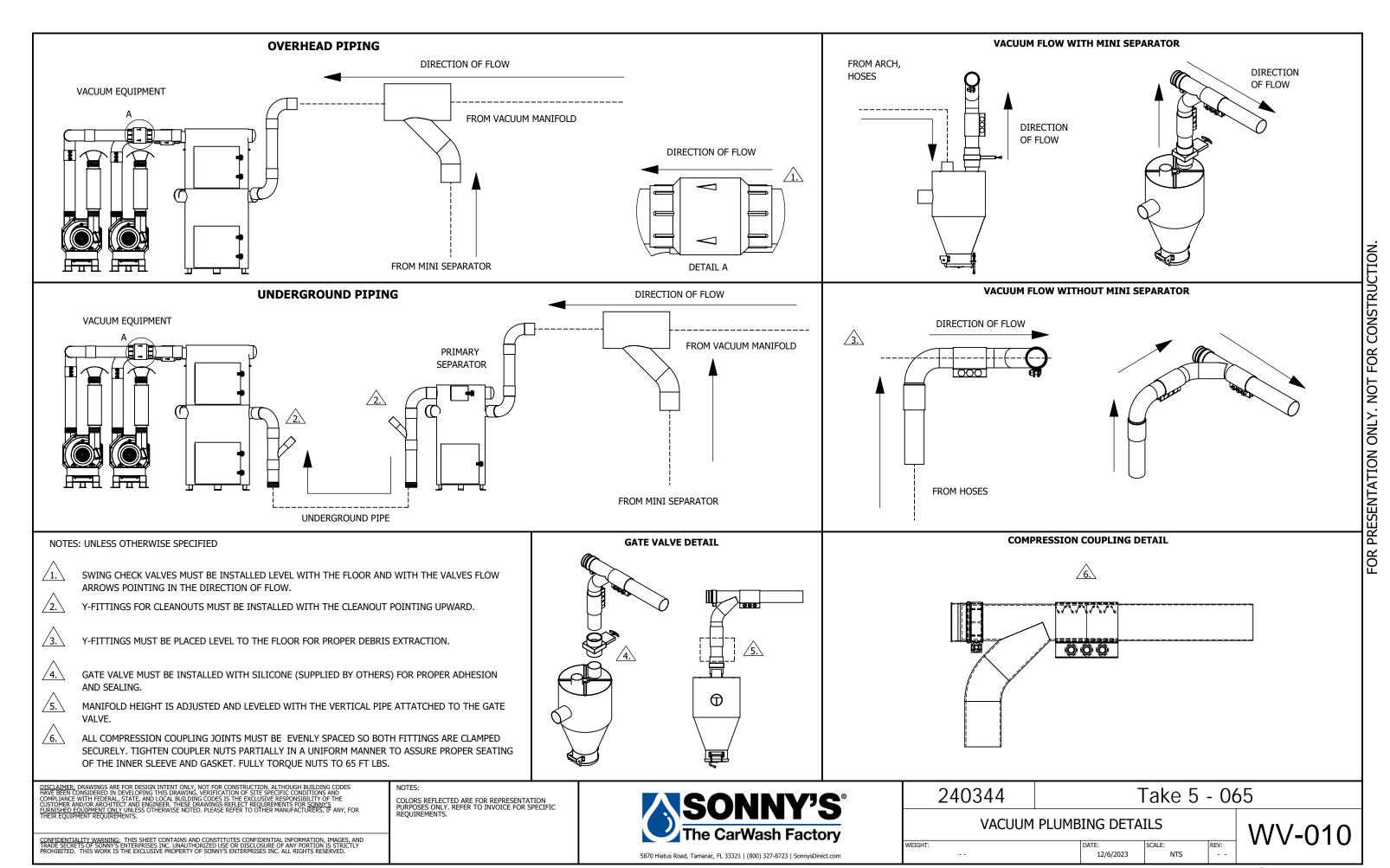
COLORS REFLECTED ARE FOR REPRESENTATION PURPOSES ONLY. REFER TO INVOICE FOR SPECIFIC REQUIREMENTS.



Instructions:

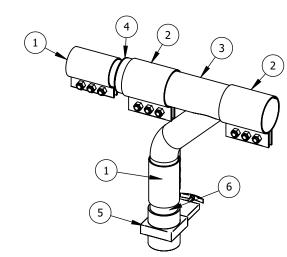
Please circle the selected color box in each option that applies to your project.

6 5	- 06	Take 5	-		240344			
WV-009				COLOR CH 2-XXXX - L-SE				
	REV: B	SCALE: NTS	DATE: 01/11/24		T: lbs.	VEIGHT:		



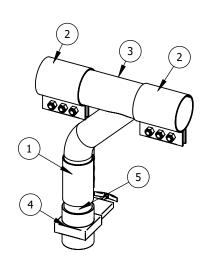
Z T NO III	C	4"	X	3"	FIT
------------	---	----	---	----	-----

TING ASSEMBLY W/CLEANOUT

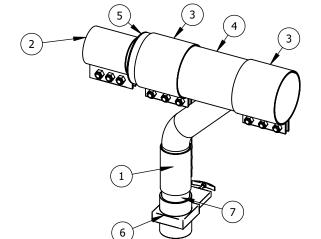


								ITEM NO.	PART NUMBER	DESCRIPTION	QTY.
ITEM NO.	PART NUMBER	DESCRIPTION	QTY.					1	522-5431	STEEL COUPLING COMPRESSION 3.5IN OD X 6IN	1
1	522-5431	STEEL COUPLING COMPRESSION 3.5IN OD X 6IN	2	ITEM NO.	PART NUMBER	DESCRIPTION	QTY.	2	522-5441	STEEL COUPLING COMPRESSION 4.5IN OD X 6IN	2
2	523-0034	INSTALOK STEEL DUST CAP 3.5IN	1	1	522-5431	STEEL COUPLING COMPRESSION 3.5IN OD X 6IN	3	3	551-6243	ALUMINUM TY 90DEG STRAIGHT ENDS 4.5X3.5	1
3	551-6233	ALUMINUM TY 90DEG STRAIGHT ENDS 3.5X3.5	1	2	551-6233	ALUMINUM TY 90DEG STRAIGHT ENDS 3.5X3.5	1	4	555-0234	ALUMINUM REDUCER STRAIGHT 4.5X3.5	1
4	842-14001	GATE VALVE 3IN	1	3	842-14001	GATE VALVE 3IN	1	5	842-14001	GATE VALVE 3IN	1
5	952-316207	ALUMINUM TUBE 6063-T1 3.5DIA (SEE VACUUM AREA FOR QTY. TOTAL)	N/A	4	952-316207	ALUMINUM TUBE 6063-T1 3.5DIA (SEE VACUUM AREA FOR QTY. TOTAL)	N/A	6	952-316207	ALUMINUM TUBE 6063-T1 3.5DIA (SEE VACUUM AREA FOR QTY. TOTAL)	N/A

D 4" X 3" FITTING ASSEMBLY

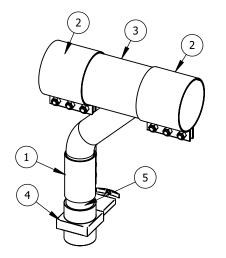






r		6	
	<u> </u>	<u> </u>	$\Gamma \setminus O$

6" X 3" FITTING ASSEMBLY



				1	522-5431	STEEL COUPLING COMPRESSION 3.5IN OD X 6IN	1				
ITEM NO.	PART NUMBER	DESCRIPTION	QTY.	2	522-5441	STEEL COUPLING COMPRESSION 4.5IN OD X 6IN	1	ITEM NO.	PART NUMBER	DESCRIPTION	QTY.
1	522-5431	STEEL COUPLING COMPRESSION 3.5IN OD X 6IN	1	3	522-5461	STEEL COUPLING COMPRESSION 6.625IN OD X 6IN	2	1	522-5431	STEEL COUPLING COMPRESSION 3.5IN OD X 6IN	1
2	522-5441	STEEL COUPLING COMPRESSION 4.5IN OD X 6IN	2	4	551-6263	ALUMINUM TY 90DEG STRAIGHT ENDS 6.625X3.5	1	2	522-5461	STEEL COUPLING COMPRESSION 6.625IN OD X 6IN	2
3	551-6243	ALUMINUM TY 90DEG STRAIGHT ENDS 4.5X3.5	1	5	555-0246	ALUMINUM REDUCER STRAIGHT 6.625X4.5	1	3	551-6263	ALUMINUM TY 90DEG STRAIGHT ENDS 6.625X3.5	1
4	842-14001	GATE VALVE 3IN	1	6	842-14001	GATE VALVE 3IN	1	4	842-14001	GATE VALVE 3IN	1
5	952-316207	ALUMINUM TUBE 6063-T1 3.5DIA (SEE VACUUM AREA FOR QTY. TOTAL)	N/A	7	952-316207	ALUMINUM TUBE 6063-T1 3.5DIA (SEE VACUUM AREA FOR QTY. TOTAL)	N/A	5	952-316207	ALUMINUM TUBE 6063-T1 3.5DIA (SEE VACUUM AREA FOR QTY. TOTAL)	N/A

COLORS REFLECTED ARE FOR REPRESENTATION PURPOSES ONLY. REFER TO INVOICE FOR SPECIFIC REQUIREMENTS.

ITEM NO.

PART NUMBER

5870 Hiatus Road, Tamarac, FL 33321 | (800) 327-8723 | SonnysDirect.com

DESCRIPTION

240344

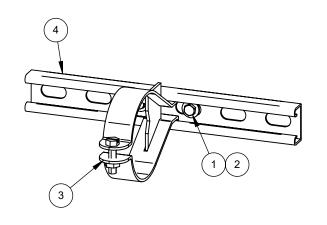
Take 5 - 065

ASSEMBLY TEMPLATE MANIFOLD FITTINGS - DIRECT GATE VALVE SCALE: -- Ibs.

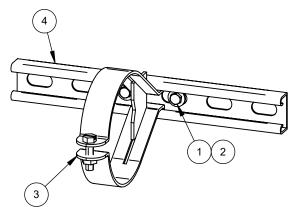
© 2023 SONNY'S ENTERPRISES, INC.

FOR PRESENTATION ONLY. NOT FOR CONSTRUCTION.

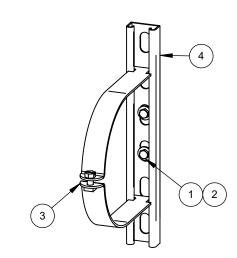
3" PIPE - 90 DEGREE (O TOTAL REQUIREMENTS)



4" PIPE - 90 DEGREE (O TOTAL REQUIREMENTS)

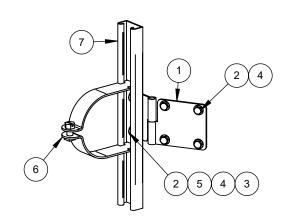


6" PIPE - 90 DEGREE (6 TOTAL REQUIREMENTS)

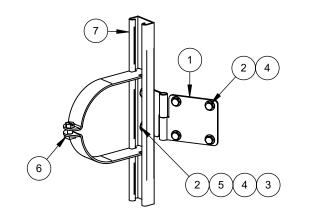


ITEM NO.	PART NUMBER	DESCRIPTION	QTY.	ITEM NO.	PART NUMBER	DESCRIPTION	QTY.	ITEM NO.	PART NUMBER	DESCRIPTION	QTY.
1	813-111907	SS HEX HEAD SCREW 1/4-20 X 3/4	2	1	813-111907	SS HEX HEAD SCREW 1/4-20 X 3/4	2	1	813-111907	SS HEX HEAD SCREW 1/4-20 X 3/4	2
2	813-312002	SS FLAT WASHER 1/4 X 3/4	2	2	813-312002	SS FLAT WASHER 1/4 X 3/4	2	2	813-312002	SS FLAT WASHER 1/4 X 3/4	2
3	822-8036	UNISTRUT PARALLEL CLAMP 3.5IN	1	3	822-8046	UNISTRUT PARALLEL CLAMP 4.5IN	1	3	822-8065	CLAMP STRUT MOUNT 6.625 IN	1
4	927-102100	ZINC STRUT CHANNEL 1.625 X 10FT (SEE VACUUM AREA FOR QTY. TOTAL)	N/A	4	927-102100	ZINC STRUT CHANNEL 1.625 X 10FT (SEE VACUUM AREA FOR QTY. TOTAL)	N/A	4	927-102100	ZINC STRUT CHANNEL 1.625 X 10FT (SEE VACUUM AREA FOR QTY. TOTAL)	N/A

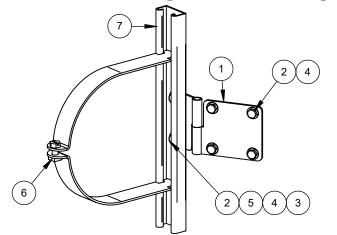
3" PIPE - ANGLED (O TOTAL REQUIREMENTS)



4" PIPE - ANGLED (O TOTAL REQUIREMENTS)



6" PIPE - ANGLED (O TOTAL REQUIREMENTS)



Take 5 - 065

				1							
ITEM NO.	PART NUMBER	DESCRIPTION	QTY.	ITEM NO.	PART NUMBER	DESCRIPTION	QTY.	ITEM NO.	PART NUMBER	DESCRIPTION	QTY.
1	789-0038	SS HINGE DUAL OVERHEAD MANIFOLD	1	1	789-0038	SS HINGE DUAL OVERHEAD MANIFOLD	1	1	789-0038	SS HINGE DUAL OVERHEAD MANIFOLD	1
2	813-111907	SS HEX HEAD SCREW 1/4-20 X 3/4	6	2	813-111907	SS HEX HEAD SCREW 1/4-20 X 3/4	6	2	813-111907	SS HEX HEAD SCREW 1/4-20 X 3/4	6
3	813-271900	SS NYLON LOCKNUT 1/4-20	2	3	813-271900	SS NYLON LOCKNUT 1/4-20	2	3	813-271900	SS NYLON LOCKNUT 1/4-20	2
4	813-312001	SS FLAT WASHER 1/4 X 5/8	6	4	813-312001	SS FLAT WASHER 1/4 X 5/8	6	4	813-312001	SS FLAT WASHER 1/4 X 5/8	6
5	813-312002	SS FLAT WASHER 1/4 X 3/4	2	5	813-312002	SS FLAT WASHER 1/4 X 3/4	2	5	813-312002	SS FLAT WASHER 1/4 X 3/4	2
6	822-8035	CLAMP STRUT MOUNT 3.5 IN	1	6	822-8045	CLAMP STRUT MOUNT 4.5 IN	1	6	822-8065	CLAMP STRUT MOUNT 6.625 IN	1
7	927-102100	ZINC STRUT CHANNEL 1.625 X 10FT (SEE VACUUM AREA FOR QTY. TOTAL)	N/A	7	927-102100	ZINC STRUT CHANNEL 1.625 X 10FT (SEE VACUUM AREA FOR QTY. TOTAL)	N/A	7	927-102100	ZINC STRUT CHANNEL 1.625 X 10FT	N/A

COLORS REFLECTED ARE FOR REPRESENTATION PURPOSES ONLY. REFER TO INVOICE FOR SPECIFIC REQUIREMENTS.

The CarWash Factory

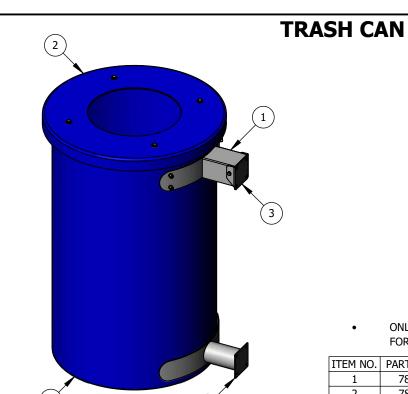
5870 Hiatus Road, Tamarac, FL 33321 | (800) 327-8723 | SonnysDirect.com

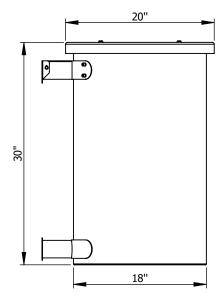
PRODUCT DATA SHEET 801-2010X - MANIFOLD HANGER ASSEMBLY

240344

WV-012

© 2023 SONNY'S ENTERPRISES, INC.




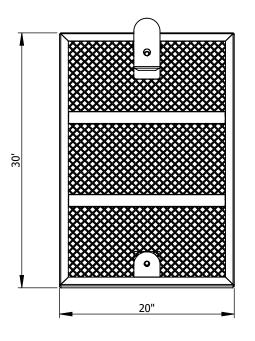


ONLY ONE (1) UPPER QUICK RELEASE BRACKET REQUIRED FOR TRASH CAN. LOWER BRACKET IS FIXED TO STRUCTURE.

ITEM NO.	PART NUMBER	DESCRIPTION	QTY.
1	789-0004	SUB ASSY QUICK RELEASE TRASH CAN BRACKET	1
2	789-0034	STEEL WEIGHT - TRASH CAN LID ASSEMBLY	1
3	799-0042	SS QUICK RELASE BRACKET	1
4	799-0093	SS LOWER TRASH CAN BRACKET SUPPORT	1
5	881-100X	TRASH CAN 30GA (REFER TO COLOR CHART)	1

MAT HOLDER ASSEMBLY



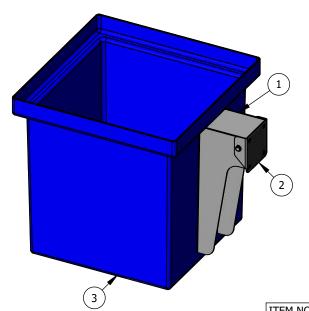


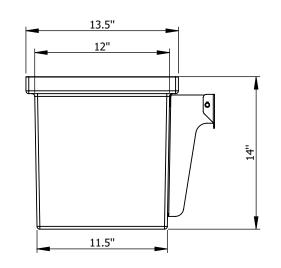
MAT HOLDER IS FIXED TO STRUCTURE.
QUICK RELEASE NOT AVAILABLE.

ITEM NO.	PART NUMBER	DESCRIPTION	QTY.
1	789-2001	SS MAT HOLDER ASSEMBLY	1

FOR PRESENTATION ONLY. NOT FOR CONSTRUCTION.

SQUARE BUCKET





ITEM NO.	D. PART NUMBER DESCRIPTION		QTY
1	789-0035	SS QUICK RELEASE BUCKET BRACKET 2.0	1
2	799-0042	SS QUICK RELASE BRACKET	1
3	882-000X	BLICKET SOLIARE 12X12X12 (REFER TO COLOR CHART)	1

<u>DISCLAIMER;</u> DRAWINGS ARE FOR DESIGN INTENT ONLY, NOT FOR CODISTRUCTION, ALTHOUGH BUILDING CODES AVEC BEEN CONSIDERED IN DEVELOPING THIS DRAWING, VERIFICATION OF SITE SPECIFIC CONDITIONS AND COMPLIANCE WITH FEDERAL, STATE, AND LOCAL BUILDING CODES IS THE EXCLUSIVE RESPONSIBILITY OF THE LUSTOMER AND/OR ARCHITECT AND ENGINEER. THESE DRAWINGS REFLECT REQUIREMENTS FOR <u>SONNYS</u> <u>URNISHED EQUIPMENT ONLY UNLESS</u> OTHERWISE NOTED. PLEASE REFER TO OTHER MANUFACTURERS, IF ANY, FOR THEIR FOLINIBMENT REQUIREMENTS.

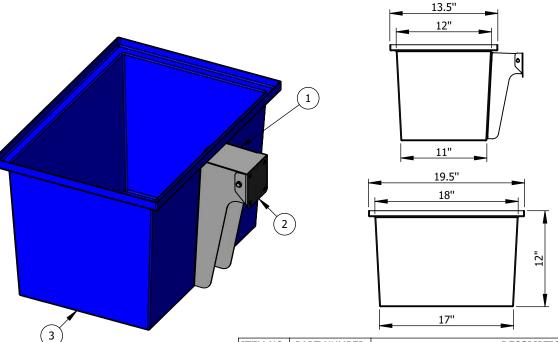
CONFIDENTIALITY WARNING: THIS SHEET CONTAINS AND CONSTITUTES CONFIDENTIAL INFORMATION, IMAGES, AND TRADE SECRETS OF SONNY'S ENTERPRISES INC. UNAUTHORIZED USE OR DISCLOSURE OF ANY PORTION IS STRICTLY PROHIBITED. THIS WORK IS THE EXCLUSIVE PROPERTY OF SONNY'S ENTERPRISES INC. ALL RIGHTS RESERVED.

NOTES

COLORS REFLECTED ARE FOR REPRESENTATION PURPOSES ONLY. REFER TO INVOICE FOR SPECIFIC REQUIREMENTS.



RECTANGULAR BUCKET

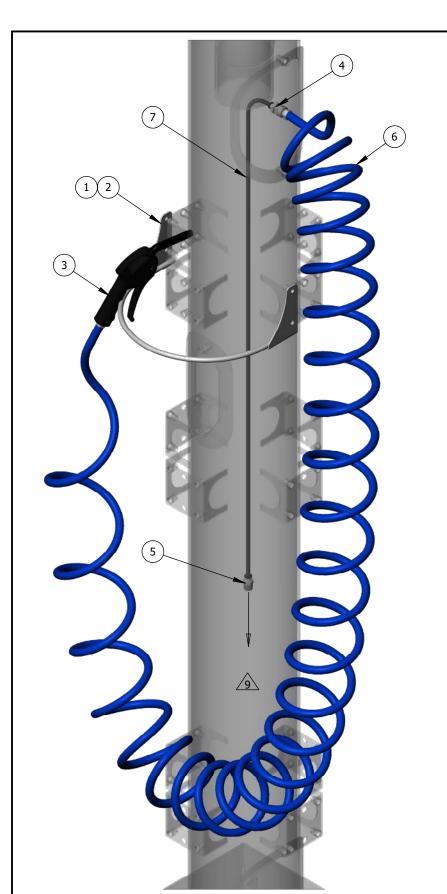


ITEM NO.	PART NUMBER	DESCRIPTION			
1	789-0035	SS QUICK RELEASE BUCKET BRACKET 2.0	1		
2	799-0042	SS QUICK RELASE BRACKET	1		
3	882-001X	BUCKET RECTANGULAR 18X12X12 (REFER TO COLOR CHART)	1		

240344 Take 5 - 065

| DATE: | SCALE: | REV: | A | | NTS | A | |

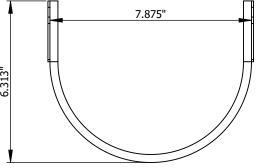
WV-013

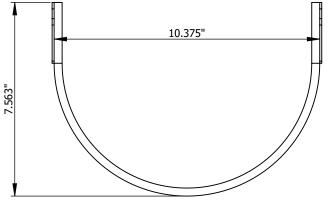


_					
	ITEM NO.	PART NUMBER	DESCRIPTION	804-10002/QTY.	804-10001/QTY.
	1	729-1001	STEEL AIR-GUN HANGER BRACKET - 4IN STANCHION	-	1
	2	729-1002	STEEL AIR-GUN HANGER BRACKET - 6IN STANCHION	1	-
	3	842-3110X	AIR BLOWGUN 1/4IN 150PSI - BLACK	1	1
	4	843-31002	ADAPTER PUSH-IN 1/4NPT FEMALE STUD STRAIGHT X 1/4 TUBE OD	1	1
	5	843-31006	ADAPTER PUSH-IN 1/4NPT MALE STUD STRAIGHT X 1/4 TUBE OD	1	1
	6	848-2110X	SELF-RETRACTING POLYURETHANE HOSE 1/4IN X 25FT X 1/4IN	1	1
	7	848-31100-120	POLYURETHANE TUBE 1/4OD -CLEAR - 120 IN	1	1
				•	•


AIR GUN BLOWER KIT - 4IN POST 804-10001








AIR GUN BLOWER KIT - 6IN POST





NOTES AND WARNINGS:

- 1. PER FEDERAL OSHA REQUIREMENTS: AIR PRESSURE MUST NOT EXCEED 30 PSI FOR CLEANING PURPOSES.
- 2. DO NOT DIRECT THE TIP OF THE AIR GUN AT THE FACE, EYES, OR ANY OTHER PARTS OF THE HUMAN BODY. SERIOUS INJURY OR DEATH MAY OCCUR.
- 3. DO NOT REMOVE, MODIFY, OR TAMPER WITH AIR GUN SAFETY TIP. IT IS INSTALLED FOR YOUR SAFETY.
- 4. THIS PRODUCT IS NOT A TOY AND SHALL NOT BE ALLOWED TO BE OPERATED BY CHILDREN.
- 5. SUPPLY ONLY CLEAN, DRY AIR TO THE BLOW GUN. A PARTICULATE / OIL FILTER, ALONG WITH AN AIR DRYER AND/OR WATER SEPARATOR IS RECOMMENDED.
- 6. OVERALL HOSE LENGTH IS 25'. DO NOT OVERTIGHTEN FITTINGS, DAMAGE MAY OCCUR.
- 7. EACH KIT IS SUPPLIED WITH 10' OF 1/4" OD POLYURETHANE TUBE.
- 8. COLORS AND ACCESSORIES REFLECTED ARE FOR REPRESENTATION PURPOSES ONLY. REFER TO INVOICE FOR SPECIFIC REQUIREMENTS.
- 9. TO COMPRESSED AIR MANIFOLD. MANIFOLD AND 1/4NPT ADAPTER TO BE SUPPLIED BY OTHERS (SBO)

DISCLAIMER: DRAWLINGS ARE FOR DESIGN INTENT ONLY, NOT FOR CONSTRUCTION, ALTHOUGH BUILDING CODES HAVE BEEN CONSIDERED IN DEVELOPING THIS DRAWING, VERIFICATION OF SITE SPECIFIC CONDITIONS AND COMPLIANCE WITH FEDERAL STATE, AND LOCAL BUILDING CODES IS THE EXCLUSIVE RESPONSIBILITY OF THE CUSTOMER AND/OR ARCHITECT AND ENGINEER. THESE DRAWINGS REFLECT REQUIREMENTS FOR SOMY'S PINNISHED FOURPHENT ONLY UNLESS OTHERWISE NOTED. PLEASE REFER TO OTHER MANUFACTURERS, IF ANY, FOR

CONFIDENTIALITY WARNING: THIS SHEET CONTAINS AND CONSTITUTES CONFIDENTIAL INFORMATION, IMAGES, AND TRADE SECRETS OF SONNY'S ENTERPRISES INC. UNAUTHORIZED USE OF DISCLOSURE OF ANY PORTION IS STRICTLY PROPHIBITED. THIS WORK IS THE EXCLUSIVE PROPERTY OF SONNY'S ENTERPRISES INC. ALL RIGHT'S RESERVED.

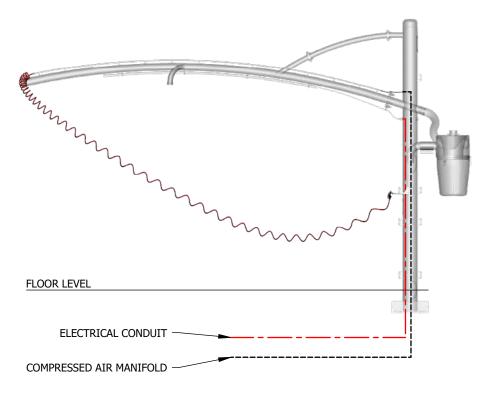
NOTES:

COLORS REFLECTED ARE FOR REPRESENTATION PURPOSES ONLY. REFER TO INVOICE FOR SPECIFIC REQUIREMENTS.



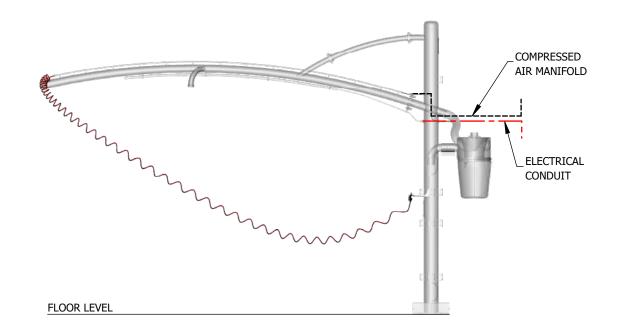
240344		Take 5	- 06	65
	DDUCT DATA SHEET AIR GUN BLOWER KIT - I	POST		WV-014
WEIGHT:	DATE:	SCALE:	REV:	VVV OI T
lbs.	1/10/2024	NTS	Α	

UNDERGROUND MANIFOLD TO ARCH

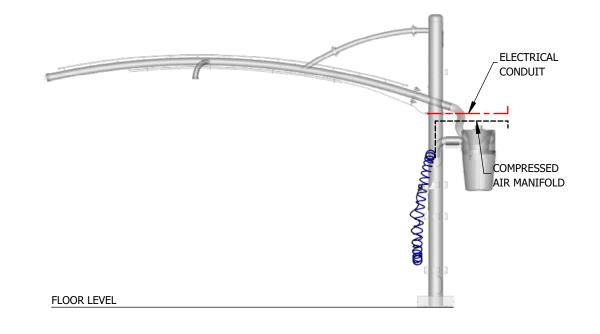


FLOOR LEVEL ELECTRICAL CONDUIT COMPRESSED AIR MANIFOLD

OVERHEAD MANIFOLD TO ARCH



OVERHEAD MANIFOLD TO POST



<u>ISCLAIMER:</u> DRAWINGS ARE FOR DESIGN INTENT ONLY, NOT FOR CONSTRUCTION. ALTHOUGH BUILDING CODES MAYE BEEN CONSIDERED IN DEVELOPING THIS DRAWING, VERIFICATION OF SITE SPECIFIC CONDITIONS AND OMPLIANCE WITH FEDERAL, STATE, AND LOCAL BUILDING CODES IS THE EXCLUSIVE RESPONSIBILITY OF THE USTOMER AND/OR ARCHITECT AND ENGINEER. THESE DRAWINGS REFLECT REQUIREMENTS FOR <u>SONNY'S URNISHED FOULTH ONLY UNLESS OTHERWISE</u> NOTED. PLEASE REFER TO OTHER MANUFACTURERS, IF ANY, FOHER EQUIPMENT REQUIREMENTS.

COLORS REFLECTED ARE FOR REPRESENTATION PURPOSES ONLY. REFER TO INVOICE FOR SPECIFIC REQUIREMENTS.

SONNY'S

The CarWash Factory

5870 Hiatus Road, Tamarac, FL 33321 | (800) 327-8723 | SonnysDirect.com

240344 Take 5 - 065

PRODUCT DATA SHEET
804-1000X - AIR GUN BLOWER KIT - INSTALL CONFIGURATIONS

WEIGHT: DATE: SCALE: REL

WV-015

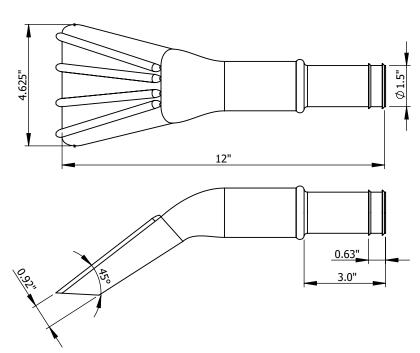
<u>Confidentiality warning:</u> This sheet contains and constitutes confidential information, images, and Trade secrets of sonny's enterprises inc. Unauthorized use or disclosure of any portion is strictly Prohibited. This work is the exclusive property of sonny's enterprises inc. all rights reserved.

© 2023 SONNY'S ENTERPRISES, INC.

FOR PRESENTATION ONLY. NOT FOR CONSTRUCTION.

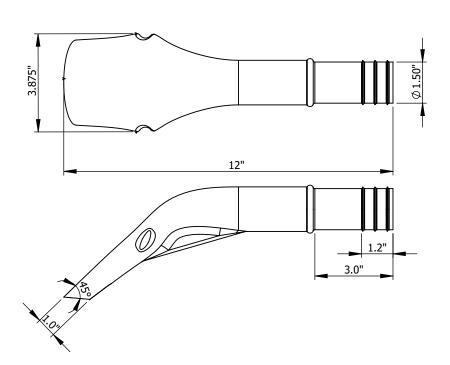
883-001X CLAW NOZZLE (\circ) TOTAL REQUIREMENTS



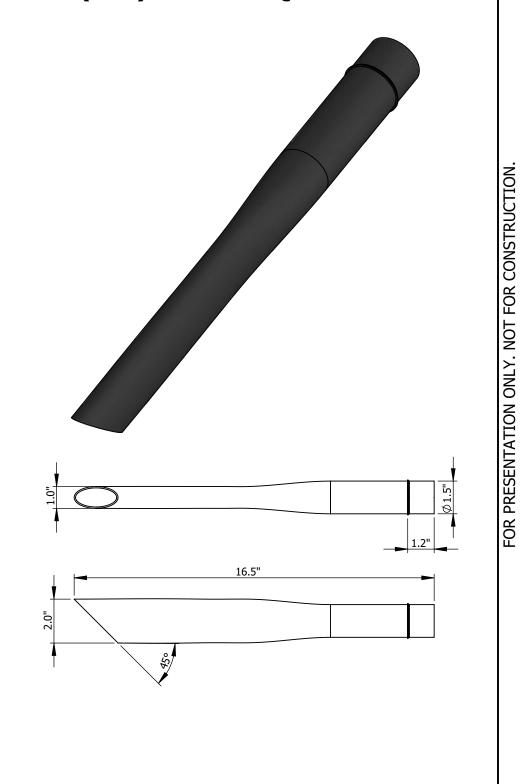


883-002X EXPRESS NOZZLE (11) **TOTAL REQUIREMENTS**





883-003X CREVICE NOZZLE (11) **TOTAL REQUIREMENTS**



DISCLAIMER: DRAWINGS ARE FOR DESIGN INTENT ONLY, NOT FOR CONSTRUCTION. ALTHOUGH BUILDING CODES HAVE BEEN CONSIDERED IN DEVELOPING THIS DRAWING, VERIFICATION OF SITE SPECIFIC CONDITIONS AND COMPLIANCE WITH FEDERAL, STATE, AND LOCAL BUILDING CODES IS THE EXCLUSIVE RESPONSIBILITY OF THE CUSTOMER AND/OR ARCHITECT AND ENGINEER. THESE DRAWINGS REFLECT REQUIREMENTS FOR <u>SONNYS</u> FURNISHED FOLIPMENT ONLY UNLESS OTHERWISE NOTED. PLEASE REFER TO OTHER MANUFACTURERS, IF ANY, FOR THEIR EQUIPMENT REQUIREMENTS.

CONFIDENTIALITY WARNING: THIS SHEET CONTAINS AND CONSTITUTES CONFIDENTIAL INFORMATION, IMAGES, ANI TRADE SECRETS OF SONNYS ENTERPRISES INC. UNAUTHORIZED USE OR DISCLOSURE OF ANY PORTION IS STRICTLY PROPHEITED. THIS WORK IS THE EXCLUSIVE PROPERTY OF SONNY'S ENTERPRISES INC. ALI RIGHTS RESERVED.

NOTES:

COLORS REFLECTED ARE FOR REPRESENTATION PURPOSES ONLY. REFER TO INVOICE FOR SPECIFIC REQUIREMENTS.



240344	Т	ake 5 -	06	55
	DUCT DATA SHEET LE TOOL TEMPLATE			WV-016
WEIGHT: lbs.	DATE: 1/10/2024	SCALE: R	REV:	VV V O 1 O

DESCRIPTION	PART NO.
LED TUBE T8 4' 15W / 1800 LUMENS	431-40003
LED TUBE RGBW 4' 15W / 1800 LUMENS	431-40004
LED TUBE T8 6' 22W / 2650 LUMENS	431-60003
LED TUBE RGBW 6' 22W / 2650 LUMENS	431-60004
LED TUBE T8 8' 30W / 3600 LUMENS	431-80003
LED TUBE RBGW 8' 30W / 3600 LUMENS	431-80004

INSTALLATION INSTRUCTIONS

LED TUBE FOR INDOOR AND OUTDOOR APPLICATIONS, INCLUDING WET ENVIRONMENTS.

- 1. INSTALL LED TUBE INTO MOUNTING COLLARS WITH SUPPLIED HARDWARE. DO NOT FULLY TIGHTEN UNTIL THE LED TUBE IS CENTERED ON THE ARCH.
- 2. TIGHTEN MOUNTING COLLARS UNTIL THE LED TUBE IS SECURE. DO NOT OVERTIGHTEN. OVERTHIGHTENING MAY BREAK THE LED TUBE AND VOID THE WARRANTY.
- 3. CONNECT POWER CABLE TO LED TUBE. IF REQUIRED, REMOVE TWO-PRONG PLUG.
 - OVERHEAD ELECTRICAL HOOKUP: FEED CABLE THRU CONDUIT, THEN FISH THRU TWO HOLES ON POST. CONNECT TO *JUNCTION BOX ON BACK SIDE OF POST.
 - UNDERGROUND ELECTRICAL HOOKUP: PRIOR TO ARCH INSTALLATION; RUN TWO SEPARATE ELECTRICAL
 LINES UP POST AND OUT THE TOP. PLACE ARCH IN POSITION FOR INSTALL AND FEED ONE LEADER CABLE
 THROUGH FRONT HOLE ON ARCH POST THEN SECOND LEADER CABLE THROUGH REAR ARCH POST HOLE.
- 4. CUT JUMPER CABLE TO DESIRED LENGTH AND CONNECT TO *JUNCTION BOX.
- 5. CONNECT (2X) LEADER CABLE TO *ELECTRICAL JUNCTION BOX. REFER TO

RGB LED TUBE REQUIRE SUPPLEMENTAL INSTRUCTIONS FOR THE LIGHTINING CONTROL APPLICATION TO BE INSTALLED ON YOUR PHONE DEVICE.

NOTES: UNLESS OTHERWISE SPECIFIED

1

A-SERIES VACUUM ARCH SHOWN FOR REFERENCE. ALL OTHER ARCH STRUCTURES APPLY THE SAME.



SUGGESTED ELECTRICAL CONDUIT AND AIR LINE INSTALLATION FOR OVERHEAD HOOKUP. FOR UNDERGROUND HOOKUP SEE INSTRUCTION STEP 3.



CONTINUOUS CONDUIT RUN THROUGH ARCH POST TO ELECTRICAL CONNECTION POINT.

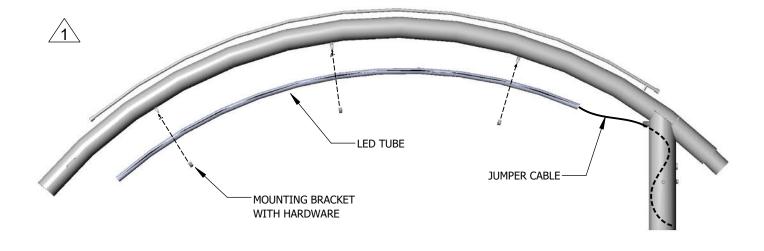
*ELECTRICAL JUNCTION BOX TO BE SUPPLIED BY OTHERS. FOLLOW LOCAL ELECTRICAL CODES FOR PROPER LOCATION AND INSTALLATION.

DISCLAIMER: DRAWINGS ARE FOR DESIGN INTENT ONLY, NOT FOR CONSTRUCTION. ALTHOUGH BUILDING CODES HAVE BEEN CONSIDERED IN DEVELOPING THIS DRAWING, VERIFICATION OF SITE SPECIFIC CONDITIONS AND COMPLIANCE WITH FEDERAL, STATE, AND LOCAL BUILDING CODES IS THE EXCLUSIVE RESPONSIBILITY OF THE CUSTOMER AND/OR ARCHITECT AND ENGINEER. THESE DRAWINGS REFLECT REQUIREMENTS FOR SONNY'S FURNISHED EQUIPMENT ONLY UNLESS OTHERWISE NOTED. PLEASE REFER TO OTHER MANUFACTURERS, IF ANY, FOR THEIR EQUIPMENT REQUIREMENTS.

NOTES

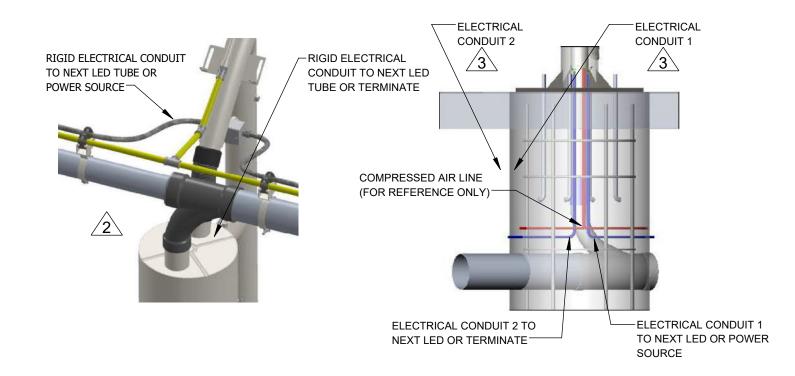
COLORS REFLECTED ARE FOR REPRESENTATION PURPOSES ONLY. REFER TO INVOICE FOR SPECIFIC REQUIREMENTS.

CONFIDENTIALITY WARNING: THIS SHEET CONTAINS AND CONSTITUTES CONFIDENTIAL INFORMATION, IMAGES, AND TRADE SECRETS OF SONNY'S ENTERPRISES INC. UNAUTHORIZED USE OF DISCLOSURE OF ANY PORTION IS STRICTLY PROHIBITED. THIS WORK IS THE EXCLUSIVE PROPERTY OF SONNY'S ENTERPRISES INC. ALL RIGHTS RESERVED.



OVERHEAD HOOKUP

UNDERGROUND HOOKUP





240344 Take 5 - 065

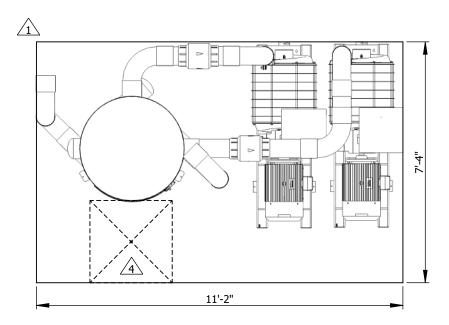
1/10/2024

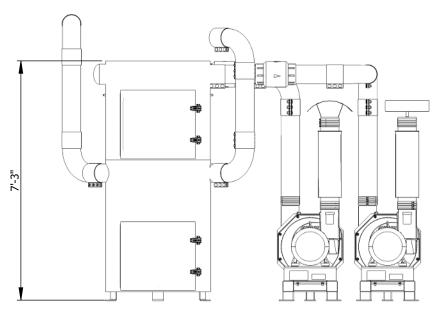
SCALE:

PRODUCT DATA SHEET 431-XXXXX - LED TUBE INSTALLATION INSTRUCTIONS

WV-017

WEIGHT: 5870 Hiatus Road, Tamarac, FL 33321 | (800) 327-8723 | SonnysDirect.com





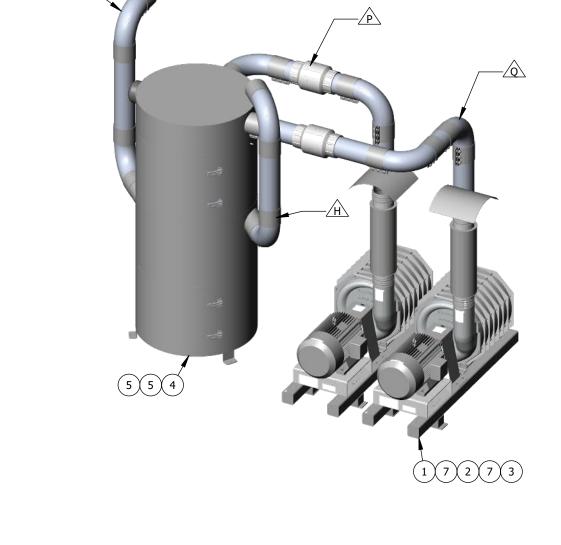
NOTES: UNLESS OTHERWISE SPECIFIED

- 1. MINIMUM PAD DIMENSIONS SHOWN. AN ADDITIONAL TWO FEET (2') OF CLEARANCE AROUND EQUIPMENT FOR SERVICE ACCESS IS RECOMMENDED. ALL DIMENSIONS TO BE FIELD VERIFIED
- 2. REFER TO INVOICE FOR ELECTRICAL REQUIREMENTS
- 3. IF THE EQUIPMENT IS IN AN ENCLOSED ROOM, REFER TO VACUUM SYSTEM EQUIPMENT DESIGN NOTES UNDER DISCLAIMER INFORMATION
- 4. 30" X 30" DIRT BUCKET CLEARANCE
- 5. UNDERGROUND PIPE TO BE SUPPLIED BY OTHERS (SBO)
- 6. A VFD MOTOR CONTROL PACKAGE IS HIGHLY RECOMMENDED FOR EVERY VACUUM EQUIPMENT UNIT. UNITS WITHOUT A VFD MAY EXPERIENCE OVERHEATING AND WILL REQUIRE A RELIEF VALVE CONSULT FACTORY FOR DETAILS

DISCLAIMER: DRAWINGS ARE FOR DESIGN INTENT ONLY, NOT FOR CONSTRUCTION. ALTHOUGH BUILDING CODES HAVE BEEN CONSIDERED IN DEVELOPING THIS DRAWING. VERIFICATION OF SITE SPECIFIC CONDITIONS AND
COMPLIANCE WITH FEDERAL, STATE, AND LOCAL BUILDING CODES IS THE EXCLUSIVE RESPONSIBILITY OF THE CUSTOMER AND/OR ARCHITECT AND ENGINEER. THESE DRAWINGS REFLECT REQUIREMENTS FOR <u>SONNY'S</u>
<u>FURNISHED EQUIPMENT ONLY</u> UNLESS OTHERWISE NOTED. PLEASE REFER TO OTHER MANUFACTURERS, IF ANY, FOR THEIR EQUIPMENT REQUIREMENTS.

CONSTRUCTION TO A VICTOR OF THE CONTAINS AND CONCENTRATES CONSTRUCTION THE CONTAINS AND CONCENTRATION TO A VICTOR OF THE CONTAINS AND CONCENTRATION OF THE CONCENTRATION OF THE CONTAINS AND CONCENTRATION OF THE CONCENTRATION OF THE CONTAINS AND CONCENTRATION OF THE CONCENTRATION OF THE CONCENTRATION OF THE CONTAINS AND CONCENTRATION OF THE CONCENTRATION OF	
CONFIDENTIALITY WARNING: THIS SHEET CONTAINS AND CONSTITUTES CONFIDENTIAL INFORMATION, IMAGES, AN	טו
TRADE SECRETS OF SONNY'S ENTERPRISES INC. UNAUTHORIZED USE OR DISCLOSURE OF ANY PORTION IS STRICTLY	,
PROHIBITED. THIS WORK IS THE EXCLUSIVE PROPERTY OF SONNY'S ENTERPRISES INC. ALL RIGHTS RESERVED.	
TROTILITED. THIS WORK IS THE EXCEOSIVE PROFERED OF SOMETS ENTER RESERVED.	
TROTIDITED. THIS WORK IS THE EXCEOSIVE TROTEKT OF SOMETS ENTER RISES INC. ALE RIGHTS RESERVED.	

	DATE	REV	DESCRIPTION	DWN
	06.14.24	Α	PROJECT CREATED	GB
	-	-	-	-
	-	-	-	-
_	-	-	-	-
	-	-	-	-
	-	-	-	-



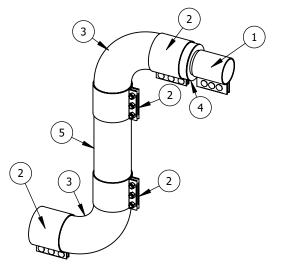
ITEM NO.	PART NUMBER	DESCRIPTION	QTY
1	214-674001	TURBINE 600 SERIES 30HP - 3 PHASE 60Hz 208V/230V/460V - 7STG	2
2	284-000001	EXHAUST MUFFLER 6IN	2
3	284-000002	MUFFLER RAIN CAP 6IN	2
4	311-32501	SS FILTER SEPARATOR, 38X84 600 SERIES (3) IN-OUT	1
5	513-0066	ABS CAP HUB 6IN	2
6	522-5461	STEEL COUPLING COMPRESSION 6.625IN OD X 6IN	17
7	532-0066	SS NO-HUB COUPLING 6IN	6
8	551-4466	ALUMINUM ELBOW 90DEG STRAIGHT ENDS 6.625	8
9	842-36001	SWING CHECK VALVE 6IN	2
10	952-325213	ALUMINUM TUBE 6063-T1 6.625DIA 12FT 0.109IN	2

SONNY	S ®
The CarWash Factor	ory
5870 Hiatus Road, Tamarac, FL 33321 (800) 327-8723 SonnysDire	ect.com

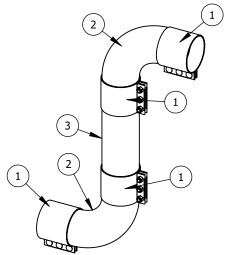
240344	Take 5 - 0	65
411.544	1 ake 5 - U	\mathbf{O}

VACUUM EQUIPMENT DETAILS									
ITY:	STATE/COUNTRY:	DATE:	SCALE:	REV:					
BRYANT	AR	6/14/2024	NTS	-					

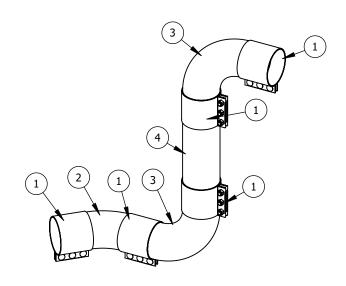
G 4" OVERHEAD



H	6"	OVERHEAD
---	----	-----------------

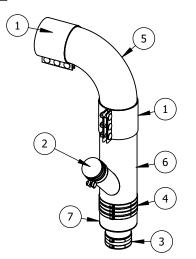


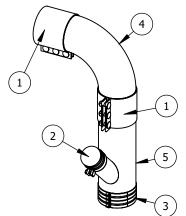
6"	45 °	OVE	RHE	EΔD
 U	TJ	VVL	- 🗸	-72



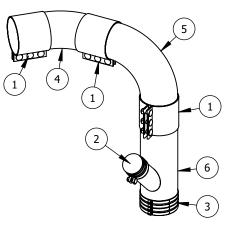
LIEM NO.	PART NUMBER	DESCRIPTION	QIY.								
1	522-5441	STEEL COUPLING COMPRESSION 4.5IN OD X 6IN	1					ITEM NO.	PART NUMBER	DESCRIPTION	QTY.
2	522-5461	STEEL COUPLING COMPRESSION 6.625IN OD X 6IN	4	ITEM NO.	PART NUMBER	DESCRIPTION	QTY.	1	522-5461	STEEL COUPLING COMPRESSION 6.625IN OD X 6IN	5
3	551-4466	ALUMINUM ELBOW 90DEG STRAIGHT ENDS 6.625	2	1	522-5461	STEEL COUPLING COMPRESSION 6.625IN OD X 6IN	4	2	551-2466	ALUMINUM ELBOW 45DEG STRAIGHT ENDS 6.625	1
4	555-0246	ALUMINUM REDUCER STRAIGHT 6.625X4.5	1	2	551-4466	ALUMINUM ELBOW 90DEG STRAIGHT ENDS 6.625	2	3	551-4466	ALUMINUM ELBOW 90DEG STRAIGHT ENDS 6.625	2
5	952-325213	ALUMINUM TUBE 6063-T1 6.625 (SEE VACUUM EQUIPMENT FOR QTY. TOTAL)	N/A	3	952-325213	ALUMINUM TUBE 6063-T1 6.625 (SEE VACUUM EQUIPMENT FOR QTY. TOTAL)	N/A	4	952-325213	ALUMINUM TUBE 6063-T1 6.625 (SEE VACUUM EQUIPMENT FOR QTY. TOTAL)	N/A

4" UNDERGROUND





6" 45° UNDERGROUND



ITEM NO.	PART NUMBER	DESCRIPTION	QTY.					ITEM NO.	PART NUMBER	DESCRIPTION	QTY.
1	522-5461	STEEL COUPLING COMPRESSION 6.625IN OD X 6IN	2	ITEM NO	DADT NUMBER	DECORIDATION	OTV	1	522-5461	STEEL COUPLING COMPRESSION 6.625IN OD X 6IN	3
2	523-0034	INSTALOK STEEL DUST CAP 3.5IN	1	ITEM NO.	PART NUMBER	DESCRIPTION	QIY.	т			
			<u> </u>	1	522-5461	STEEL COUPLING COMPRESSION 6.625IN OD X 6IN	2	2	523-0034	INSTALOK STEEL DUST CAP 3.5IN	1
3	532-0044	SS NO-HUB COUPLING 4IN	1		F22 0024	INCTALOR CTEEL DUCT CAD 2 FIN	1	2	532-0066	SS NO-HUB COUPLING 6IN	1
4	532-0066	SS NO-HUB COUPLING 6IN	1		523-0034	INSTALOK STEEL DUST CAP 3.5IN	1	J	332-0000	33 NO-HOD COOPLING OIN	
5	551-4466	ALUMINUM ELBOW 90DEG STRAIGHT ENDS 6.625	1	3	532-0066	SS NO-HUB COUPLING 6IN	1	4	551-2466	ALUMINUM ELBOW 45DEG STRAIGHT ENDS 6.625	1
6	551-6563	ALUMINUM WYE 45DEG STRAIGHT ENDS 6.625X3.5	1	4	551-4466	ALUMINUM ELBOW 90DEG STRAIGHT ENDS 6.625	1	5	551-4466	ALUMINUM ELBOW 90DEG STRAIGHT ENDS 6.625	1
7	555-0246	ALUMINUM REDUCER STRAIGHT 6.625X4.5	1	5	551-6563	ALUMINUM WYE 45DEG STRAIGHT ENDS 6.625X3.5	1	6	551-6563	ALUMINUM WYE 45DEG STRAIGHT ENDS 6.625X3.5	1

COLORS REFLECTED ARE FOR REPRESENTATION PURPOSES ONLY. REFER TO INVOICE FOR SPECIFIC REQUIREMENTS.



γ_{A}	$^{\circ}$	1 1
24	034	+4

WEIGHT:

Take 5 - 065

NTS

REV:

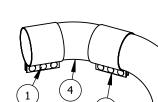
PRODUCT DATA SHEET SEPARATOR FITTING ASSEMBLIES - INLET SCALE:

1/9/2024

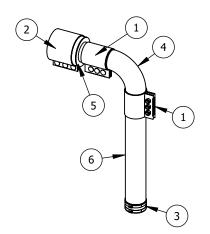
© 2023 SONNY'S ENTERPRISES, INC.

FOR PRESENTATION ONLY. NOT FOR CONSTRUCTION.

K

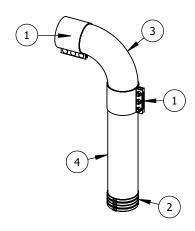


4" SINGLE PRODUCER



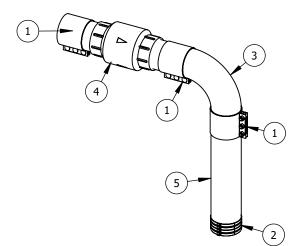
ITEM NO.	TEM NO. PART NUMBER DESCRIPTION		QTY.	
1	1 522-5441 STEEL COUPLING COMPRESSION 4.5IN OD X 6IN 2 522-5461 STEEL COUPLING COMPRESSION 6.625IN OD X 6IN		2	
2			1	H
3 532-0044 SS NO-HUB COUPLING 4IN		SS NO-HUB COUPLING 4IN	1	Ľ
4	4 551-4444 ALUMINUM ELBOW 90DEG STRAIGHT ENDS 4.5 5 555-0246 ALUMINUM REDUCER STRAIGHT 6.625X4.5		1	H
5			1	Г
6 952-319210		ALUMINUM TUBE 6063-T1 4.5DIA (SEE VACUUM EQUIPMENT FOR OTY. TOTAL)	N/A	

6" SINGLE PRODUCER



				ITEM NO.	PART NUMBER	DESCRIPTION
ITEM NO.	PART NUMBER	DESCRIPTION	QTY.	1	522-5461	STEEL COUPLING COMPRESSION 6.625IN OD X 6IN
1	522-5461	STEEL COUPLING COMPRESSION 6.625IN OD X 6IN	2	2	532-0066	SS NO-HUB COUPLING 6IN
2	532-0066	SS NO-HUB COUPLING 6IN	1	3	551-4466	ALUMINUM ELBOW 90DEG STRAIGHT ENDS 6.625
3	551-4466	ALUMINUM ELBOW 90DEG STRAIGHT ENDS 6.625	1	4	842-36001	SWING CHECK VALVE 6IN
4	952-325213	ALUMINUM TUBE 6063-T1 6.625DIA (SEE VACUUM EQUIPMENT FOR QTY. TOTAL)	N/A	5	952-325213	ALUMINUM TUBE 6063-T1 6.625DIA (SEE VACUUM EQUIPMENT FOR QTY. TOTAL)

6" MULTI PRODUCER



/	\triangle
\angle	<u>P\</u>

ITEM NO.

PART NUMBER

522-5461

532-0066

551-4466

842-36001

6" MULTI PRODUCER

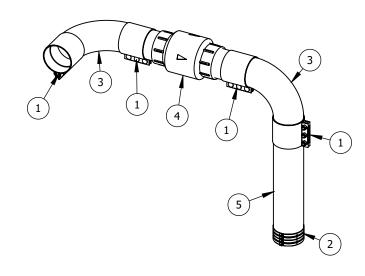
DESCRIPTION

STEEL COUPLING COMPRESSION 6.625IN OD X 6IN

SS NO-HUB COUPLING 6IN

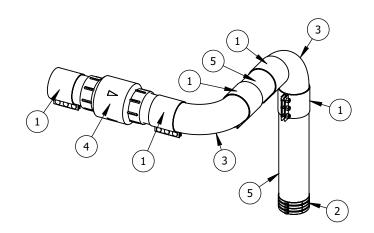
ALUMINUM ELBOW 90DEG STRAIGHT ENDS 6.625

SWING CHECK VALVE 6IN

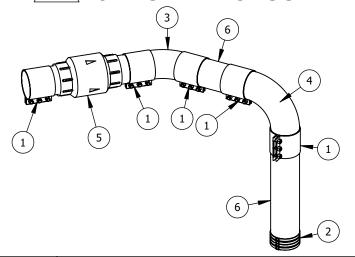




6" MULTI PRODUCER



R	6"	MULTI	PRODU	JCER
	_			



	ITEM NO.	PART NUMBER	ART NUMBER DESCRIPTION C				
OTV	1 522-5461 STEEL COUPLING COMPRESSION 6.625IN OD X 6IN						
QTY.	2	532-0066	SS NO-HUB COUPLING 6IN	N 1			
1	3 551-2466 ALUMINUM ELBOW 45DEG STRAIGHT ENDS 6.625						
2	4	551-4466	ALUMINUM ELBOW 90DEG STRAIGHT ENDS 6.625	1			
1	5	842-36001	SWING CHECK VALVE 6IN	1			
N/A	6	952-325213	ALUMINUM TUBE 6063-T1 6.625DIA (SEE VACUUM EQUIPMENT FOR QTY. TOTAL)	N/A			

1/9/2024

ALUMINUM TUBE 6063-T1 6.625DIA (SEE VACUUM EQUIPMENT FOR QTY. TOTAL) 5 952-325213

COLORS REFLECTED ARE FOR REPRESENTATION PURPOSES ONLY. REFER TO INVOICE FOR SPECIFIC REQUIREMENTS.

QTY.

4

2

1

N//A

ITEM NO.

4

PART NUMBER

522-5461

532-0066

551-4466

842-36001

952-325213



DESCRIPTION

STEEL COUPLING COMPRESSION 6.625IN OD X 6IN

SS NO-HUB COUPLING 6IN

ALUMINUM ELBOW 90DEG STRAIGHT ENDS 6.625

SWING CHECK VALVE 6IN

ALUMINUM TUBE 6063-T1 6.625DIA (SEE VACUUM EQUIPMENT FOR QTY. TOTAL)

24	0.011
Z 41	0344

WEIGHT:

Take 5 - 065

NTS

REV:

PRODUCT DATA SHEET SEPARATOR FITTING ASSEMBLIES - OUTLET SCALE:

CONSTRUCTION.

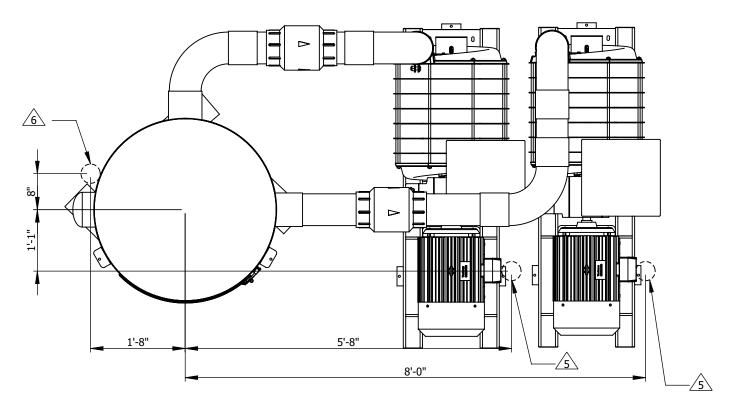
FOR

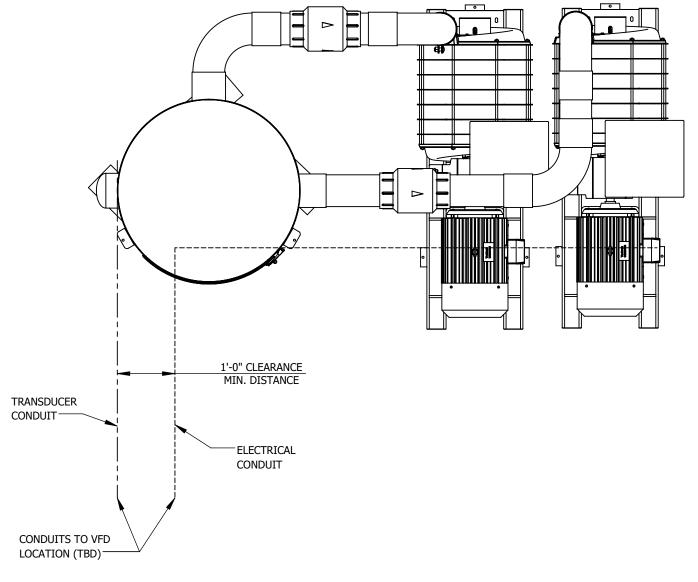
FOR PRESENTATION ONLY. NOT

QTY.

3

N/A





NOTES: UNLESS OTHERWISE SPECIFIED

- 1. ALL DIMENSIONS TO BE FIELD VERIFIED; PROVIDED MEASURMENTS ARE FOR REFERENCE ONLY
- 2. CONDUIT TO BE SUPPLIED BY OTHERS (SBO)
- 3. REFER TO INVOICE FOR ELECTRICAL REQUIREMENTS
- 4. IF THE EQUIPMENT IS IN AN ENCLOSED ROOM, REFER TO VACUUM SYSTEM EQUIPMENT DESIGN NOTES UNDER DISCLAIMER INFORMATION
- 5. RECOMMENDED TURBINE MOTOR CONDUIT LOCATION
- 6. RECOMMENDED TRANSDUCER CONDUIT LOCATION
- 7. VFD UNITS COME STANDARD WITH 12' OF TRANSDUCER CABLE ADDITIONAL CABLE CAN BE PURCHASED IF REQUIRED (403-10002)

DISCLAIMER: DRAWINGS ARE FOR DESIGN INTENT ONLY. NOT FOR CONSTRUCTION, ALTHOUGH BUILDING CODES HAVE BEEN CONSIDERED IN DEVELOPING THIS DRAWING, VERIFICATION OF SITE SPECIFIC CONDITIONS AND COMPLIANCE WITH FEDERAL, STATE, AND LOCAL BUILDING CODES IS THE EXCLUSIVE RESPONSIBILITY OF THE CUSTOMER AND/OR ARCHITECT AND ENGINEER. THESE DRAWINGS REFLECT REQUIREMENTS FOR SOMNYS FURNISHED EQUIREMENT SHOULD SOME ONLY UNLESS OTHERWISE NOTED. PLEASE REFER TO OTHER MANUFACTURERS, IF ANY, FOR THEIR EQUIREMENT REQUIREMENTS.

CONFIDENTIALITY WARNING: THIS SHEET CONTAINS AND CONSTITUTES CONFIDENTIAL INFORMATION, IMAGES, AND TRADE SECRETS OF SONNY'S ENTERPRISES INC. UNAUTHORIZED USE OR DISCLOSURE OF ANY PORTION IS STRICTLY PROHIBITED. THIS WORK IS THE EXCLUSIVE PROPERTY OF SONNY'S ENTERPRISES INC. ALL RIGHTS RESERVED.


NOTES

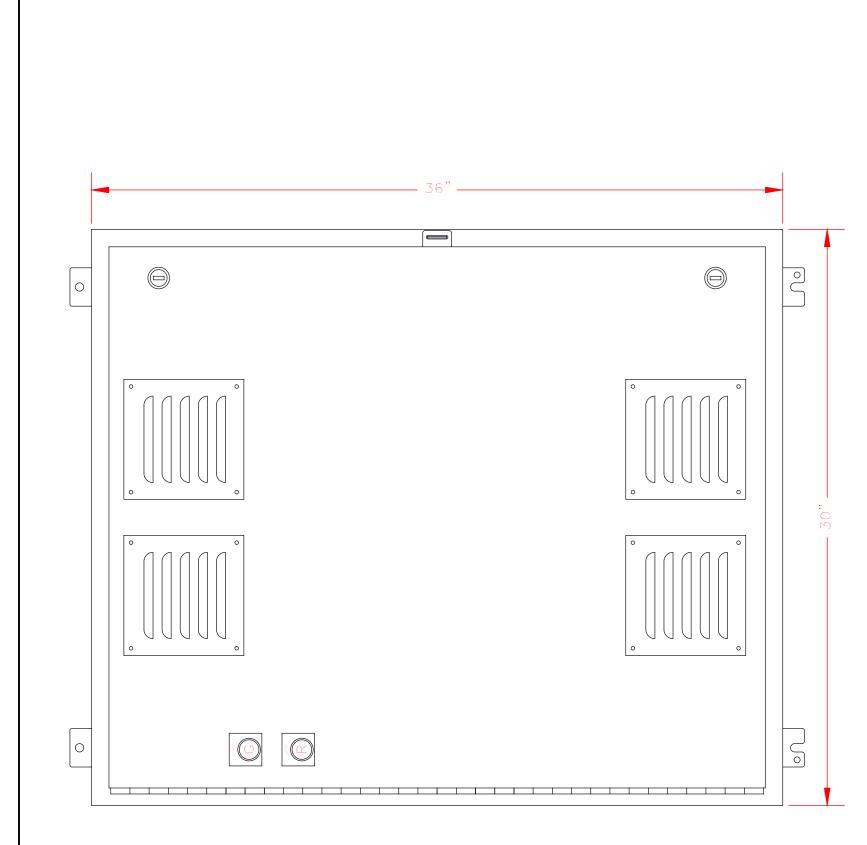
COLORS REFLECTED ARE FOR REPRESENTATION PURPOSES ONLY. REFER TO INVOICE FOR SPECIFIC REQUIREMENTS.



240344 Take 5 - 065

| SS 84X30 SEPARATOR - (2) 30HP - RIGHT | SCALE: | NTS | REV: | A | NTS | REV: | A | NTS | NT





DISCLAIMER: DRAWINGS ARE FOR DESIGN INTENT ONLY, NOT FOR CONSTRUCTION. ALTHOUGH BUILDING CODES HAVE BEEN CONSIDERED IN DEVELOPING THIS DRAWING, VERIFICATION OF SITE SPECIFIC CONDITIONS AND COMPLIANCE WITH FEDERAL, STATE, AND LOCAL BUILDING CODES IS THE EXCLUSIVE RESPONSIBILITY OF THE CUSTOMER AND/OR ARCHITECT AND ENGINEER. THESE DRAWINGS REFLECT REQUIREMENTS FOR SONNY'S FURNISHED FOUPPMENT ONLY UNLESS OTHERWISE NOTED. PLEASE REFER TO OTHER MANUFACTURERS, IF ANY, FOR THEIR EQUIPMENT REQUIREMENTS.

CONFIDENTIALITY WARNING: THIS SHEET CONTAINS AND CONSTITUTES CONFIDENTIAL INFORMATION, IMAGES, AND TRADE SECRETS OF SONNY'S ENTERPRISES INC. UNAUTHORIZED USE OR DISCLOSURE OF ANY PORTION IS STRICTLY PROHIBITED. THIS WORK IS THE EXCLUSIVE PROPERTY OF SONNY'S ENTERPRISES INC. ALL RIGHTS RESERVED.

NOTES

COLORS REFLECTED ARE FOR REPRESENTATION PURPOSES ONLY. REFER TO INVOICE FOR SPECIFIC REQUIREMENTS.



240344 VFI

TYPE:

NEMA 1

Take 5 - 065

36" X 30" X 8"

REV:

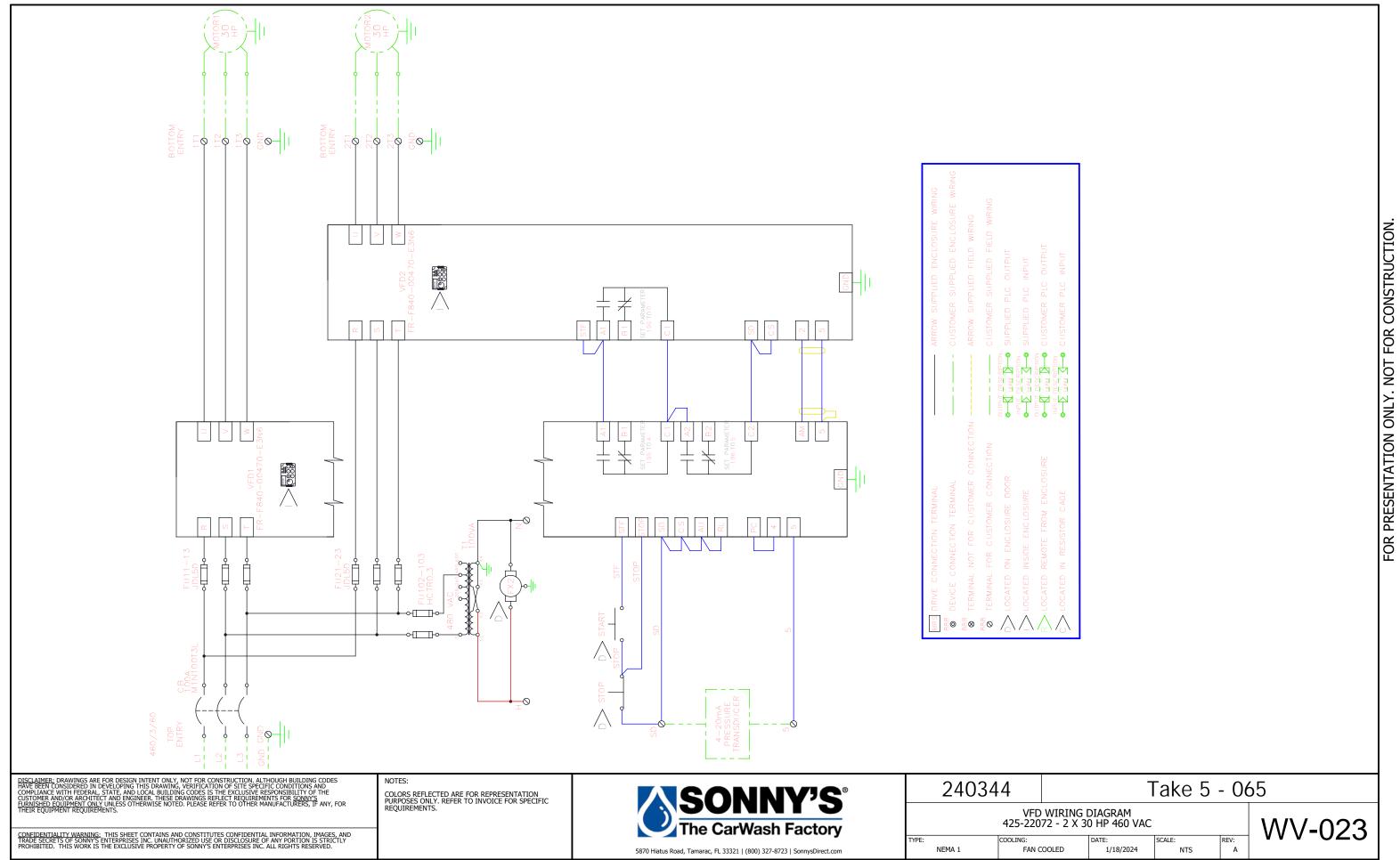
VFD ENCLOSURE LAYOUT 425-22072 - 2 X 30 HP 460 VAC

1/18/2024

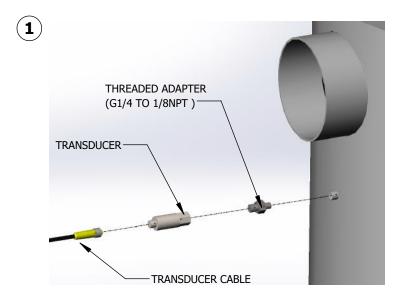
FAN COOLED


WV-022


5870 Hiatus Road, Tamarac, FL 33321 | (800) 327-8723 | SonnysDirect.com

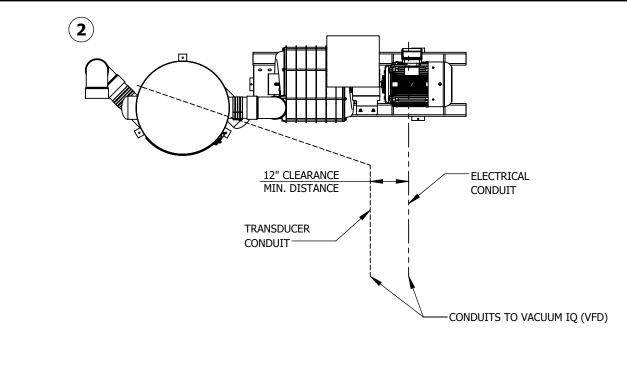


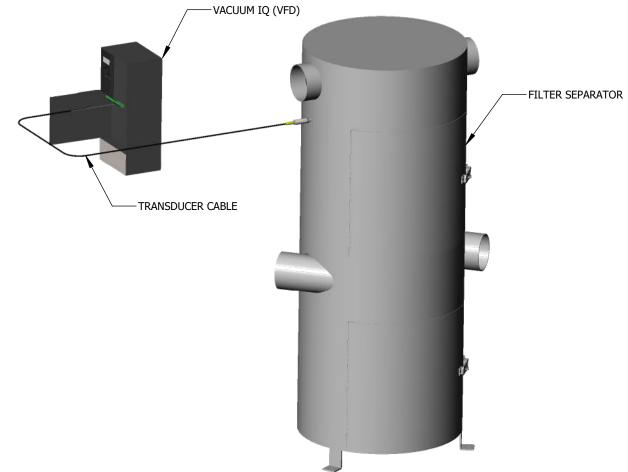
- INSTALL THE THREADED ADAPTER INTO THE TRANSDUCER. NEXT, INSTALL THE TRANSDUCER/ADAPTER INTO THE FILTER SEPARATOR WITH TEFLON TAPE. LASTLY, INSTALL THE TRANDSDUCER CABLE INTO THE TRANDSDUCER.
 - 1. HAND TIGHTEN TO LOCK (DO NOT USE POWER OR PNEUMATIC TOOLS). THEN SNUG WITH WRENCH.
 - ENSURE THE GROOVE IS PROPERLY LINED UP ON THE TRANSDUCER AND TRANSDUCER CABLE BEFORE INSERTING.
- (2) ROUTE TRANSDUCER CABLE TO VACUUM IQ (VFD)
 - ROUTE CABLE IN 3/4" CONDUIT AT A MINIMUM DISTANCE OF 12" FROM HIGH VOLTAGE CABLES. (CONDUIT SUPPLIED BY OTHERS)
- (3) IDENTIFY WHICH TRANSDUCER IS PROVIDED.
 - "TURCK" WILL BE PRINTED ON THE SIDE AND WILL BE PROVIDED WITH A YELLOW CABLE END.
 - "IFM" WILL BE PRINTED ON THE SIDE AND WILL BE PROVIDED WITH AN ORANGE CABLE END.
- 4 USE THE TABLE BELOW TO IDENTIFY WHICH WIRES WILL CORRESPOND TO THE DESIGNATED TERMINAL.
- WIRE THE TRANSDUCER CABLE INTO THE TERMINAL BLOCK LOCATED INSIDE THE VACUUM IQ (VFD)













TRANSDUCER TYPE	WIRE COLOR	TERMINAL		
A	BLUE	SD		
1 TURCK (YELLOW)	BROWN	5		
(1222011)	BLACK	NOT USED		
	WHITE	SD		
2 IFM	BROWN	5		
(ORANGE)	BLACK	NOT USED		
	BLUE	NOT USED		

DISCLAIMER: DRAWINGS ARE FOR DESIGN INTENT ONLY, NOT FOR CONSTRUCTION, ALTHOUGH BUILDING CODES HAVE BEEN CONSIDERED IN DEVELOPING THIS DRAWING, VERIFICATION OF SITE SPECIFIC CONDITIONS AND COMPLIANCE WITH FEDERAL, STATE, AND LOCAL BUILDING CODES IS THE EXCLUSIVE RESPONSIBILITY OF THE CUSTOMER AND/OR ACHITECT AND ENGINEER. THESE DRAWINGS REFLECT REQUIREMENTS FOR SONNY'S FURNISHED EOUIPMENT FOLLY UNLESS OTHERWISE NOTED. PLEASE REFER TO OTHER MANUFACTURERS, IF ANY, FOR THEIR EQUIPMENT ROLLY UNLESS OTHERWISE NOTED.

CONFIDENTIALITY WARNING: THIS SHEET CONTAINS AND CONSTITUTES CONFIDENTIAL INFORMATION, IMAGES, AND TRADE SECRETS OF SONNY'S ENTERPRISES INC. UNAUTHORIZED USE OR DISCLOSURE OF ANY PORTION IS STREIGTLY PROHIBITED. THIS WORK IS THE EXCLUSIVE PROPERTY OF SONNY'S ENTERPRISES INC. ALIGHTS RESERVED.

NOTES

COLORS REFLECTED ARE FOR REPRESENTATION PURPOSES ONLY. REFER TO INVOICE FOR SPECIFIC REQUIREMENTS.



240344	7	65		
PRO TRANSI	WV-024			
WEIGHT:	DATE: 1/10/2024	SCALE: NTS	REV:	V V 02-1

FOR PRESENTATION ONLY. NOT FOR CONSTRUCTION.